STUDENTS' FEEDBACK ON CURRICULUM - 2020



Assam University Silchar-788011

Semesester wise Feedback on line Teaching Department Bengali Course MA-Master of Arts in Bengali Semester 3



Assam University, Silchar

Internal Quality Assurance Cell

The scores in each of the cells is the average taken over all the students of the concerned semester of the department who participated in the Feedback System in a 10 point scale.

Bengali, Sem : 3, Co	ourse : MA-Master of	Arts in Bengali
----------------------	----------------------	-----------------

Paper Code	Ability	Coverage	Uniformity	Clarity	Interaction	Material	Online Evaluation	Network	Comparison	Average	Total Classes
301	7.67	6.67	9.00	6.67	7.67	7.67	7.67	7.67	5.67	7.37	18
302	9.00	6.67	7.67	7.67	9.00	7.67	6.67	6.67	7.67	7.63	15
303	9.33	6.67	9.33	8.33	8.33	8.33	9.33	8.33	7.33	8.37	18
304 D	8.33	6.67	6.67	6.67	6.67	6.67	6.67	8.33	8.33	7.22	15
304 E	10.00	6.67	10.00	10.00	6.67	6.67	10.00	10.00	10.00	8.89	20
304 F	10.00	6.67	10.00	10.00	10.00	10.00	10.00	6.67	10.00	9.26	0
304 G	10.00	7.77	9.00	7.67	10.00	10.00	10.00	9.00	9.00	9.16	32
304 H	10.00	6.67	6.67	10.00	6.67	10.00	10.00	10.00	10.00	8.89	23
305	9.33	7.50	9.33	8.33	8.33	8.33	7.33	8.33	8.33	8.35	16

© Report is generated from online feedback system, IQAC, Assam University, Silchar

Ability = The ability of teacher to reach out to students through online mode

Coverage -The extent of coverage of the course through online teaching in this paper

Uniformity = Extent of uniformity in teaching the various units of the paper in online mode

Clarity = Extent of clarity in teaching of the paper in online mode

Interaction = The extent of interaction with the teacher in the online mode of teaching for the paper

Material = The extent of study material that were made available relating to the content of the paper

Evaluation = The process of online evaluation (internal exams) in this paper

Network = The network at the end of the teacher during online teaching in this paper

Department is requested to place the report in the Department Affairs Committee(DAC) meeting and inform the Action Taken on the Feedback report to IQAC within 3 day from the receipt of the same.

Semesester wise Feedback on line Teaching Department Bio Technology Course MSc-Master of Science in Biotechnology Semester 3



Assam University, Silchar

Internal Quality Assurance Cell

The scores in each of the cells is the average taken over all the students of the concerned semester of the department who participated in the Feedback System in a 10 point scale.

Bio Teo	Bio Technology, Sem : 3, Course : MSc-Master of Science in Biotechnology													
Paper Code	Ability	Coverage	Uniformity	Clarity	Interaction	Material	Online Evaluation	Network	Comparison	Average	Total Classes			
301	7.33	6.67	6.00	6.67	6.33	7.33	8.00	5.67	5.00	6.55	35			
302	7.33	6.40	6.67	6.67	6.00	6.67	7.33	7.00	5.67	6.64	24			
303	8.00	7.77	7.33	7.67	7.33	8.33	7.67	7.00	6.33	7.49	31			
304	6.33	5.57	5.33	6.33	6.33	6.33	5.33	6.00	5.33	5.88	20			
305	4.67	3.33	3.67	3.33	4.00	3.67	4.33	3.67	3.67	3.81	21			

© Report is generated from online feedback system, IQAC, Assam University, Silchar

4.00

3.67

4.00

3.33

3.92

20

Ability = The ability of teacher to reach out to students through online mode

3.67

306

4.67

3.93

Coverage -The extent of coverage of the course through online teaching in this paper

Uniformity = Extent of uniformity in teaching the various units of the paper in online mode

Clarity = Extent of clarity in teaching of the paper in online mode

Interaction = The extent of interaction with the teacher in the online mode of teaching for the paper

3.33

4.67

Material = The extent of study material that were made available relating to the content of the paper

Evaluation = The process of online evaluation (internal exams) in this paper

Network = The network at the end of the teacher during online teaching in this paper

Semesester wise Feedback on line Teaching Department Chemistry Course MSc-Master of Science in Chemistry Semester 3



Assam University, Silchar

Internal Quality Assurance Cell

The scores in each of the cells is the average taken over all the students of the concerned semester of the department who participated in the Feedback System in a 10 point scale.

Chemis	stry, Sem	: 3, Course	: MSc-Master	of Scienc	ce in Chemisti	у					
Paper Code	Ability	Coverage	Uniformity	Clarity	Interaction	Material	Online Evaluation	Network	Comparison	Average	Total Classes
301	6.33	6.67	7.33	4.67	5.67	8.00	6.33	5.33	3.33	5.96	28
302	6.00	5.87	5.67	5.00	6.00	7.33	6.33	6.00	4.00	5.80	18
303	6.33	6.47	6.33	5.33	6.00	7.67	6.00	5.33	3.67	5.90	23
304	6.33	6.47	6.00	5.00	5.00	7.00	5.67	5.33	3.00	5.53	20

© Report is generated from online feedback system, IQAC, Assam University, Silchar

3.33

4.00

3.33

2.00

3.39

3

Ability = The ability of teacher to reach out to students through online mode

3.33

Coverage -The extent of coverage of the course through online teaching in this paper

Uniformity = Extent of uniformity in teaching the various units of the paper in online mode

Clarity = Extent of clarity in teaching of the paper in online mode

305

4.33

3.53

Interaction = The extent of interaction with the teacher in the online mode of teaching for the paper

3.33

3.33

Material = The extent of study material that were made available relating to the content of the paper

Evaluation = The process of online evaluation (internal exams) in this paper

Network = The network at the end of the teacher during online teaching in this paper

Comparison = Your assessment about online teaching in comparison to direct classroom teaching

Semesester wise Feedback on line Teaching Department Commerce Course Master of Commerce Semester 4



Assam University, Silchar

Internal Quality Assurance Cell

The scores in each of the cells is the average taken over all the students of the concerned semester of the department who participated in the Feedback System in a 10 point scale.

Commerce,	Commerce, Sem : 4, Course : Master of Commerce													
Paper Code	Ability	Coverage	Uniformity	Clarity	Interaction	Material	Online Evaluation	Network	Comparison	Average	Total Classes			
MC401	8.33	8.33	8.33	10.00	10.00	10.00	8.33	8.33	8.33	8.89	30			
MC402	8.33	8.33	8.33	8.33	10.00	10.00	8.33	8.33	8.33	8.70	30			
MC403AC	10.00	10.00	10.00	10.00	10.00	10.00	10.00	10.00	10.00	10.00	30			
MC403MR	10.00	6.67	6.67	10.00	10.00	10.00	6.67	6.67	6.67	8.15	30			
MC404AC	10.00	10.00	10.00	10.00	10.00	10.00	10.00	10.00	10.00	10.00	30			
MC404MR	6.67	6.67	6.67	6.67	10.00	6.67	6.67	6.67	6.67	7.04	30			
MC405	8.33	8.33	8.33	8.33	8.33	8.33	8.33	8.33	8.33	8.33	30			

© Report is generated from online feedback system, IQAC, Assam University, Silchar

Ability = The ability of teacher to reach out to students through online mode

Coverage -The extent of coverage of the course through online teaching in this paper

Uniformity = Extent of uniformity in teaching the various units of the paper in online mode

Clarity = Extent of clarity in teaching of the paper in online mode


Interaction = The extent of interaction with the teacher in the online mode of teaching for the paper

Material = The extent of study material that were made available relating to the content of the paper

Evaluation = The process of online evaluation (internal exams) in this paper

Network = The network at the end of the teacher during online teaching in this paper

Semesester wise Feedback on line Teaching Department





Assam University, Silchar

Internal Quality Assurance Cell

The scores in each of the cells is the average taken over all the students of the concerned semester of the department who participated in the Feedback System in a 10 point scale.

Paper Code	Ability	Coverage	Uniformity	Clarity	Interaction	Material	Online Evaluation	Network	Comparison	Average	Total Classes
301	2.00	2.00	2.00	2.00	2.00	2.67	2.00	1.33	1.33	1.93	1
302	5.33	5.33	4.67	4.67	6.00	4.67	4.67	4.00	4.00	4.81	1
303	4.00	3.33	2.00	4.00	4.00	4.00	3.33	3.33	4.00	3.56	3
304	6.67	5.33	5.33	4.67	5.33	6.67	6.00	4.00	4.67	5.41	4

© Report is generated from online feedback system, IQAC, Assam University, Silchar

Ability = The ability of teacher to reach out to students through online mode

Coverage -The extent of coverage of the course through online teaching in this paper

Uniformity = Extent of uniformity in teaching the various units of the paper in online mode

Clarity = Extent of clarity in teaching of the paper in online mode

Interaction = The extent of interaction with the teacher in the online mode of teaching for the paper

Material = The extent of study material that were made available relating to the content of the paper

Evaluation = The process of online evaluation (internal exams) in this paper

Network = The network at the end of the teacher during online teaching in this paper

Comparison = Your assessment about online teaching in comparison to direct classroom teaching

Semesester wise Feedback on line Teaching Department Computer Science





Assam University, Silchar

Internal Quality Assurance Cell

The scores in each of the cells is the average taken over all the students of the concerned semester of the department who participated in the Feedback System in a 10 point scale.

Compute	Computer Science, Sem : 4, Course : M. Sc in Computer Science													
Paper Code	Ability	Coverage	Uniformity	Clarity	Interaction	Material	Online Evaluation	Network	Comparison	Average	Total Classes			
MCS401	10.00	10.00	10.00	10.00	10.00	10.00	10.00	10.00	10.00	10.00	9			
MCS402	10.00	6.67	6.67	6.67	6.67	6.67	6.67	6.67	6.67	7.04	8			
MCS403	6.67	6.67	6.67	6.67	6.67	6.67	6.67	6.67	6.67	6.67	10			
MCS404	10.00	6.67	6.67	6.67	6.67	6.67	10.00	6.67	6.67	7.41	9			
MCS405	6.67	6.67	6.67	6.67	6.67	6.67	6.67	6.67	6.67	6.67	8			
MCS406	6.67	6.67	6.67	6.67	6.67	6.67	6.67	6.67	6.67	6.67	9			

 $\ensuremath{\mathbb{C}}$ Report is generated from online feedback system, IQAC, Assam University, Silchar

Ability = The ability of teacher to reach out to students through online mode

Coverage -The extent of coverage of the course through online teaching in this paper

Uniformity = Extent of uniformity in teaching the various units of the paper in online mode

Clarity = Extent of clarity in teaching of the paper in online mode


Interaction = The extent of interaction with the teacher in the online mode of teaching for the paper

Material = The extent of study material that were made available relating to the content of the paper

Evaluation = The process of online evaluation (internal exams) in this paper

Network = The network at the end of the teacher during online teaching in this paper

Semesester wise Feedback on line Teaching Department





Assam University, Silchar

Internal Quality Assurance Cell

The scores in each of the cells is the average taken over all the students of the concerned semester of the department who participated in the Feedback System in a 10 point scale.

Paper Code	Ability	Coverage	Uniformity	Clarity	Interaction	Material	Online Evaluation	Network	Comparison	Average	Total Classes
501	4.00	3.00	3.00	3.33	4.00	4.00	3.67	4.67	3.33	3.67	10
502	7.00	5.63	5.67	6.00	5.67	7.33	6.00	7.00	5.00	6.14	11
503	6.67	5.00	6.00	6.00	6.00	6.00	4.67	6.33	4.67	5.70	10
504	6.00	5.57	5.00	4.33	4.33	5.67	4.67	5.67	4.33	5.06	11

© Report is generated from online feedback system, IQAC, Assam University, Silchar

Ability = The ability of teacher to reach out to students through online mode

Coverage -The extent of coverage of the course through online teaching in this paper

Uniformity = Extent of uniformity in teaching the various units of the paper in online mode

Clarity = Extent of clarity in teaching of the paper in online mode

Interaction = The extent of interaction with the teacher in the online mode of teaching for the paper

Material = The extent of study material that were made available relating to the content of the paper

Evaluation = The process of online evaluation (internal exams) in this paper

Network = The network at the end of the teacher during online teaching in this paper

Comparison = Your assessment about online teaching in comparison to direct classroom teaching

Semesester wise Feedback on line Teaching





Assam University, Silchar

Internal Quality Assurance Cell

The scores in each of the cells is the average taken over all the students of the concerned semester of the department who participated in the Feedback System in a 10 point scale.

Computer	Computer Science, Sem : 6, Course : M. Sc in Computer Science													
Paper Code	Ability	Coverage	Uniformity	Clarity	Interaction	Material	Online Evaluation	Network	Comparison	Average	Total Classes			
MCS601	10.00	10.00	8.33	10.00	10.00	10.00	10.00	10.00	10.00	9.81	38			
MCS602	10.00	10.00	10.00	10.00	10.00	10.00	10.00	10.00	10.00	10.00	38			
MCS603	8.33	8.33	8.33	8.33	8.33	8.33	8.33	8.33	6.67	8.15	37			
MCS604	6.67	6.67	8.33	8.33	8.33	8.33	8.33	8.33	8.33	7.96	36			
MCS605	10.00	10.00	10.00	10.00	10.00	10.00	10.00	8.33	10.00	9.81	45			

© Report is generated from online feedback system, IQAC, Assam University, Silchar

Ability = The ability of teacher to reach out to students through online mode

Coverage -The extent of coverage of the course through online teaching in this paper

Uniformity = Extent of uniformity in teaching the various units of the paper in online mode

Clarity = Extent of clarity in teaching of the paper in online mode

Interaction = The extent of interaction with the teacher in the online mode of teaching for the paper

Material = The extent of study material that were made available relating to the content of the paper

Evaluation = The process of online evaluation (internal exams) in this paper

Network = The network at the end of the teacher during online teaching in this paper

Comparison = Your assessment about online teaching in comparison to direct classroom teaching

Semester 7

Semesester wise Feedback on line Teaching Department Computer Science Course M. Sc in Computer Science



Assam University, Silchar

Internal Quality Assurance Cell

The scores in each of the cells is the average taken over all the students of the concerned semester of the department who participated in the Feedback System in a 10 point scale.

Compu	Computer Science, Sem : 7, Course : M. Sc in Computer Science													
Paper Code	Ability	Coverage	Uniformity	Clarity	Interaction	Material	Online Evaluation	Network	Comparison	Average	Total Classes			
701	3.33	0.00	0.00	0.00	0.00	0.00	0.00	0.00	0.00	0.37	0			
702	10.00	0.00	0.00	6.67	10.00	10.00	10.00	10.00	6.67	7.04	1			
703	10.00	6.67	10.00	10.00	10.00	10.00	10.00	10.00	10.00	9.63	8			
704	10.00	10.00	10.00	10.00	10.00	10.00	10.00	10.00	6.67	9.63	8			

© Report is generated from online feedback system, IQAC, Assam University, Silchar

Ability = The ability of teacher to reach out to students through online mode

Coverage -The extent of coverage of the course through online teaching in this paper

Uniformity = Extent of uniformity in teaching the various units of the paper in online mode

Clarity = Extent of clarity in teaching of the paper in online mode

Interaction = The extent of interaction with the teacher in the online mode of teaching for the paper

Material = The extent of study material that were made available relating to the content of the paper

Evaluation = The process of online evaluation (internal exams) in this paper

Network = The network at the end of the teacher during online teaching in this paper

Comparison = Your assessment about online teaching in comparison to direct classroom teaching

Semesester wise Feedback on line Teaching Department Computer Science M. Sc in Computer Science Semester 8



Assam University, Silchar

Internal Quality Assurance Cell

The scores in each of the cells is the average taken over all the students of the concerned semester of the department who participated in the Feedback System in a 10 point scale.

Computer Science, Sem : 8, Course : M. Sc in Computer Science												
Paper Code	Ability	Coverage	Uniformity	Clarity	Interaction	Material	Online Evaluation	Network	Comparison	Average	Total Classes	
MCS801	6.67	5.57	6.67	6.67	6.67	6.67	6.67	5.67	5.67	6.32	11	
MCS802	10.00	10.00	10.00	10.00	10.00	10.00	10.00	10.00	10.00	10.00	20	
MCS803	0.00	6.67	0.00	0.00	0.00	0.00	0.00	0.00	0.00	0.74	1	
MCS804	3.33	6.67	6.67	3.33	3.33	3.33	3.33	3.33	3.33	4.07	1	
MCS805A	5.00	8.33	5.00	5.00	5.00	5.00	5.00	5.00	5.00	5.37	13	
MCS805B	10.00	10.00	10.00	10.00	10.00	10.00	10.00	10.00	10.00	10.00	9	

© Report is generated from online feedback system, IQAC, Assam University, Silchar

Ability = The ability of teacher to reach out to students through online mode

Coverage -The extent of coverage of the course through online teaching in this paper

Uniformity = Extent of uniformity in teaching the various units of the paper in online mode

Clarity = Extent of clarity in teaching of the paper in online mode


Interaction = The extent of interaction with the teacher in the online mode of teaching for the paper

Material = The extent of study material that were made available relating to the content of the paper

Evaluation = The process of online evaluation (internal exams) in this paper

Network = The network at the end of the teacher during online teaching in this paper

Semesester wise Feedback on line Teaching Department





Assam University, Silchar

Internal Quality Assurance Cell

The scores in each of the cells is the average taken over all the students of the concerned semester of the department who participated in the Feedback System in a 10 point scale.

Paper Code	Ability	Coverage	Uniformity	Clarity	Interaction	Material	Online Evaluation	Network	Comparison	Average	Total Classes
901	1.67	1.67	0.00	0.00	1.67	1.67	3.33	5.00	5.00	2.22	2
903	0.00	0.00	0.00	0.00	0.00	0.00	0.00	0.00	0.00	0.00	1
904	0.00	0.00	0.00	3.33	3.33	6.67	0.00	3.33	0.00	1.85	7

© Report is generated from online feedback system, IQAC, Assam University, Silchar

Ability = The ability of teacher to reach out to students through online mode

Coverage -The extent of coverage of the course through online teaching in this paper

Uniformity = Extent of uniformity in teaching the various units of the paper in online mode

Clarity = Extent of clarity in teaching of the paper in online mode

Interaction = The extent of interaction with the teacher in the online mode of teaching for the paper

Material = The extent of study material that were made available relating to the content of the paper

Evaluation = The process of online evaluation (internal exams) in this paper

Network = The network at the end of the teacher during online teaching in this paper

Comparison = Your assessment about online teaching in comparison to direct classroom teaching

Feedback Sem wise Computer Science & Engineering B. Tech in Computer Science and Engineering 4 Load



Assam University, Silchar

Internal Quality Assurance Cell

The scores in each of the cells is the average taken over all the students of the concerned semester of the department who participated in the Feedback System in a 10 point scale.

Compute	Computer Science & Engineering, Sem : 4, Course : B.Tech in Computer Science and Engineering												
Paper Code	Usefullness	Coverage	Uniformity	Clarity	Interaction	Material	Attendance	Relevance	Knowledge	Average	Total Classes		
CSECC 08	9	6	5.5	6.5	8	8.5	8.5	8.5	6.5	7.44	18		
CSECC 09	9	9.45	9.5	9.5	9.5	9	10	9.5	9	9.38	27		
CSECC 10	9.5	8.1	8	8	10	8	8	9.5	10	8.79	20		
CSECC 11	9	9.4	9.5	6	7	8	9	8	7	8.10	22		
CSECC 12	6.5	3.9	4	6	6	5	8.5	6	6	5.77	7		
CSECC 13	9.5	8.75	8	9	9	8	9.5	8	8	8.64	10		
CSECC 14	9	7.2	6.5	6.5	6.5	7	8	6	5.5	6.91	7		
SOTCF 11	9.5	6.9	7	5	8	9	7	8	6	7.38	22		

© Report is generated from online feedback system, IQAC, Assam University, Silchar

Print

Semesester wise Feedback on line Teaching Department Computer Science & Engineering





Assam University, Silchar

Internal Quality Assurance Cell

The scores in each of the cells is the average taken over all the students of the concerned semester of the department who participated in the Feedback System in a 10 point scale.

Computer Science & Engineering, Sem: 5, Course: B.Tech in Computer Science and Engineering

Paper Code	Ability	Coverage	Uniformity	Clarity	Interaction	Material	Online Evaluation	Network	Comparison	Average	Total Classes
CC 15	7.67	6.50	7.00	6.33	7.00	7.33	7.67	7.33	7.67	7.17	25
CC 16	7.33	6.67	7.33	7.00	7.33	7.33	7.33	7.67	7.33	7.26	30
CC 17	7.00	6.50	6.67	7.33	7.33	7.00	7.67	7.33	7.33	7.13	24
CC 18	7.33	6.13	7.00	7.00	6.67	7.00	7.33	7.33	7.00	6.98	27
CC 19	7.00	6.67	6.33	6.00	6.33	6.67	7.00	7.33	7.00	6.70	24
CC 20	7.67	7.20	7.00	7.00	7.00	7.00	7.33	7.33	7.67	7.24	25
CC 21	7.33	6.50	6.67	7.00	6.67	7.33	7.67	7.67	8.00	7.20	24
EL 07	7.00	5.57	6.00	6.33	6.33	5.67	7.00	7.00	6.67	6.40	25

© Report is generated from online feedback system, IQAC, Assam University, Silchar

Ability = The ability of teacher to reach out to students through online mode

Coverage -The extent of coverage of the course through online teaching in this paper

Uniformity = Extent of uniformity in teaching the various units of the paper in online mode

Clarity = Extent of clarity in teaching of the paper in online mode

Interaction = The extent of interaction with the teacher in the online mode of teaching for the paper

Material = The extent of study material that were made available relating to the content of the paper

Evaluation = The process of online evaluation (internal exams) in this paper

Network = The network at the end of the teacher during online teaching in this paper

Comparison = Your assessment about online teaching in comparison to direct classroom teaching

Semesester wise Feedback on line Teaching





Assam University, Silchar

Internal Quality Assurance Cell

The scores in each of the cells is the average taken over all the students of the concerned semester of the department who participated in the Feedback System in a 10 point scale.

Compute	Computer Science & Engineering, Sem : 6, Course : B.Tech in Computer Science and Engineering												
Paper Code	Ability	Coverage	Uniformity	Clarity	Interaction	Material	Online Evaluation	Network	Comparison	Average	Total Classes		
CSECC 22	5.67	5.77	6.33	5.33	6.33	6.67	7.67	6.33	5.00	6.12	20		
CSECC 23	7.00	6.43	6.33	6.33	6.33	6.33	7.33	6.00	6.33	6.49	22		
CSECC 24	5.67	5.77	5.33	5.67	5.67	5.67	7.00	5.67	5.33	5.75	18		
CSECC 25	6.33	6.00	6.00	5.67	6.00	6.33	7.33	6.00	6.00	6.18	21		
CSECC 26	5.67	5.33	4.67	5.00	4.67	5.00	6.00	5.00	5.00	5.15	15		
CSECC 27	4.67	5.33	4.67	4.33	4.67	4.33	5.67	4.33	5.00	4.78	14		
CSEPT 02	6.67	6.43	6.33	6.33	6.67	6.33	6.67	6.67	6.33	6.49	15		
ECEL	7.67	7.10	7.00	7.33	7.00	7.00	7.00	7.00	7.00	7.12	21		

© Report is generated from online feedback system, IQAC, Assam University, Silchar

Ability = The ability of teacher to reach out to students through online mode

Coverage -The extent of coverage of the course through online teaching in this paper

Uniformity = Extent of uniformity in teaching the various units of the paper in online mode

Clarity = Extent of clarity in teaching of the paper in online mode

04

Interaction = The extent of interaction with the teacher in the online mode of teaching for the paper

Material = The extent of study material that were made available relating to the content of the paper

Evaluation = The process of online evaluation (internal exams) in this paper

Network = The network at the end of the teacher during online teaching in this paper

Comparison = Your assessment about online teaching in comparison to direct classroom teaching

Feedback Sem wise

1 COUDUCIT WICO	
Computer Science & Engineering	~
B.Tech in Computer Science and Engineering	~
6	~
Load	



Assam University, Silchar

Internal Quality Assurance Cell

The scores in each of the cells is the average taken over all the students of the concerned semester of the department who participated in the Feedback System in a 10 point scale.

Compute	Computer Science & Engineering, Sem : 6, Course : B.Tech in Computer Science and Engineering												
Paper Code	Usefullness	Coverage	Uniformity	Clarity	Interaction	Material	Attendance	Relevance	Knowledge	Average	Total Classes		
CSECC 22	8.5	7.2	7	5.5	6	7	8	6.5	5.5	6.80	34		
CSECC 23	8	6.65	7	6	7	7	8	7	6	6.96	31		
CSECC 24	8.5	4.85	5	5	7	7	8.5	7	6.5	6.59	26		
CSECC 25	8.5	7.8	7.5	7.5	8	7.5	8	8	7.5	7.81	31		
CSECC 26	8.5	6.3	7	6.5	7.5	7	8	6.5	6.5	7.09	19		
CSECC 27	8	6.5	6.5	7	7	7	8	7	7	7.11	18		
CSEPT 02	9.5	7.4	7	8	8	7	7.5	8.5	8	7.88	21		
ECEL 04	9	8.7	9	8.5	8.5	8.5	8.5	8.5	8	8.58	30		

© Report is generated from online feedback system, IQAC, Assam University, Silchar

Print

Semesester wise Feedback on line Teaching Department





Assam University, Silchar

Internal Quality Assurance Cell

The scores in each of the cells is the average taken over all the students of the concerned semester of the department who participated in the Feedback System in a 10 point scale.

Computer Science & Engineering, Sem: 7, Course: B.Tech in Computer Science and Engineering

Paper Code	Ability	Coverage	Uniformity	Clarity	Interaction	Material	Online Evaluation	Network	Comparison	Average	Total Classes
701	5.67	6.20	5.67	4.67	5.33	5.67	5.33	5.33	4.33	5.36	15
702	5.00	5.00	5.00	5.00	5.00	5.00	5.00	5.00	5.00	5.00	16
703	6.67	6.40	6.33	6.33	6.00	7.00	6.67	7.00	7.00	6.60	23
704 B	5.67	6.67	6.33	6.00	6.00	6.00	6.00	6.33	6.00	6.11	20
704 E	10.00	6.67	6.67	10.00	6.67	6.67	10.00	6.67	6.67	7.78	16
705 G	10.00	6.67	6.67	6.67	10.00	6.67	6.67	6.67	6.67	7.41	20
706	5.00	6.67	6.67	6.67	6.67	6.67	6.67	6.67	6.67	6.48	11
707	6.67	6.67	6.00	6.33	6.00	6.00	6.33	6.00	6.00	6.22	19

© Report is generated from online feedback system, IQAC, Assam University, Silchar

Ability = The ability of teacher to reach out to students through online mode

Coverage -The extent of coverage of the course through online teaching in this paper

Uniformity = Extent of uniformity in teaching the various units of the paper in online mode

Clarity = Extent of clarity in teaching of the paper in online mode

Interaction = The extent of interaction with the teacher in the online mode of teaching for the paper

Material = The extent of study material that were made available relating to the content of the paper

Evaluation = The process of online evaluation (internal exams) in this paper

Network = The network at the end of the teacher during online teaching in this paper

Department is requested to place the report in the Department Affairs Committee(DAC) meeting and inform the Action Taken on the Feedback report to IQAC within 3 day from the receipt of the same.

Semesester wise Feedback on line Teaching Department





Assam University, Silchar

Internal Quality Assurance Cell

The scores in each of the cells is the average taken over all the students of the concerned semester of the department who participated in the Feedback System in a 10 point scale.

Computer Science & Engineering, Sem: 8, Course: B.Tech in Computer Science and Engineering

Paper Code	Ability	Coverage	Uniformity	Clarity	Interaction	Material	Online Evaluation	Network	Comparison	Average	Total Classes
IT- 803	8.67	7.33	8.67	8.67	8.00	8.00	8.00	8.67	8.00	8.22	26
IT- 804	9.33	7.50	9.33	7.33	8.33	7.33	9.33	7.33	9.33	8.35	28

© Report is generated from online feedback system, IQAC, Assam University, Silchar

Ability = The ability of teacher to reach out to students through online mode

Coverage -The extent of coverage of the course through online teaching in this paper

Uniformity = Extent of uniformity in teaching the various units of the paper in online mode

Clarity = Extent of clarity in teaching of the paper in online mode

Interaction = The extent of interaction with the teacher in the online mode of teaching for the paper

Material = The extent of study material that were made available relating to the content of the paper

Evaluation = The process of online evaluation (internal exams) in this paper

Network = The network at the end of the teacher during online teaching in this paper

Comparison = Your assessment about online teaching in comparison to direct classroom teaching

Semesester wise Feedback on line Teaching Department Computer Science & Engineering Course B. Tech in Computer Science and Engineering Semester

2



Assam University, Silchar

Internal Quality Assurance Cell

The scores in each of the cells is the average taken over all the students of the concerned semester of the department who participated in the Feedback System in a 10 point scale.

Compute	er Scienc	e & Enginee	ring, Sem : 2,	Course :	B.Tech in Co	mputer Sci	ence and Eng	jineering			
Paper Code	Ability	Coverage	Uniformity	Clarity	Interaction	Material	Online Evaluation	Network	Comparison	Average	Total Classes
SOTCF 08	6.00	6.03	6.33	5.33	5.67	7.67	6.33	4.33	4.67	5.82	13
SOTCF 15	6.33	6.47	6.00	5.67	5.67	6.33	6.33	5.67	5.33	5.98	11

© Report is generated from online feedback system, IQAC, Assam University, Silchar

Ability = The ability of teacher to reach out to students through online mode

Coverage -The extent of coverage of the course through online teaching in this paper

Uniformity = Extent of uniformity in teaching the various units of the paper in online mode

Clarity = Extent of clarity in teaching of the paper in online mode

Interaction = The extent of interaction with the teacher in the online mode of teaching for the paper

Material = The extent of study material that were made available relating to the content of the paper

Evaluation = The process of online evaluation (internal exams) in this paper

Network = The network at the end of the teacher during online teaching in this paper

Comparison = Your assessment about online teaching in comparison to direct classroom teaching

Semesester wise Feedback on line Teaching Department Computer Science & Engineering

Course





Assam University, Silchar

Internal Quality Assurance Cell

The scores in each of the cells is the average taken over all the students of the concerned semester of the department who participated in the Feedback System in a 10 point scale.

Computer Science & Engineering, Sem: 3, Course: B.Tech in Computer Science and Engineering

Paper Code	Ability	Coverage	Uniformity	Clarity	Interaction	Material	Online Evaluation	Network	Comparison	Average	Total Classes
CC 01	6.00	6.00	5.67	5.33	6.00	5.67	5.33	5.33	5.00	5.59	18
CC 02	4.33	5.93	5.33	5.33	5.33	6.00	6.00	4.67	5.67	5.40	25
CC 03	5.33	6.10	5.33	4.67	5.33	4.00	6.67	6.33	5.00	5.42	29
CC 04	6.67	6.67	6.67	6.67	6.67	6.67	6.67	6.67	6.67	6.67	26
CC 05	4.67	5.07	4.33	4.67	4.67	4.33	4.67	4.33	4.00	4.53	10
CC 06	4.33	4.77	4.00	3.33	4.00	4.33	4.67	3.67	4.00	4.12	10
CC 07	6.67	6.67	6.67	6.67	6.67	6.67	6.67	6.67	6.67	6.67	23
CF 18	6.67	6.67	6.67	6.67	6.67	6.67	6.67	6.67	6.67	6.67	35

© Report is generated from online feedback system, IQAC, Assam University, Silchar

Ability = The ability of teacher to reach out to students through online mode

Coverage -The extent of coverage of the course through online teaching in this paper

Uniformity = Extent of uniformity in teaching the various units of the paper in online mode

Clarity = Extent of clarity in teaching of the paper in online mode

Interaction = The extent of interaction with the teacher in the online mode of teaching for the paper

Material = The extent of study material that were made available relating to the content of the paper

Evaluation = The process of online evaluation (internal exams) in this paper

Network = The network at the end of the teacher during online teaching in this paper

Comparison = Your assessment about online teaching in comparison to direct classroom teaching

Semesester wise Feedback on line Teaching Department Computer Science & Engineering





Assam University, Silchar

Internal Quality Assurance Cell

The scores in each of the cells is the average taken over all the students of the concerned semester of the department who participated in the Feedback System in a 10 point scale.

Compute	Computer Science & Engineering, Sem : 4, Course : B.Tech in Computer Science and Engineering													
Paper Code	Ability	Coverage	Uniformity	Clarity	Interaction	Material	Online Evaluation	Network	Comparison	Average	Total Classes			
CSECC 08	7.33	6.37	6.67	7.33	7.00	7.00	7.33	7.67	8.33	7.23	28			
CSECC 09	7.33	6.07	6.00	6.00	6.33	6.67	6.67	6.33	6.67	6.45	28			
CSECC 10	7.33	6.67	6.67	6.00	6.00	7.00	7.33	6.67	8.00	6.85	28			
CSECC 11	8.00	6.37	6.67	7.33	7.00	7.33	7.33	7.00	8.00	7.23	29			
CSECC 12	7.67	6.37	6.33	6.33	6.67	7.33	7.00	7.00	7.33	6.89	30			
CSECC 13	8.00	6.67	6.67	7.00	7.00	7.00	7.67	6.67	8.00	7.18	28			
CSECC 14	7.67	7.27	7.00	6.67	6.67	6.33	7.67	6.67	8.33	7.14	29			
SOTCF	7.00	6.37	7.33	6.67	6.67	6.00	7.00	7.33	7.67	6.89	28			

© Report is generated from online feedback system, IQAC, Assam University, Silchar

Ability = The ability of teacher to reach out to students through online mode

Coverage -The extent of coverage of the course through online teaching in this paper

Uniformity = Extent of uniformity in teaching the various units of the paper in online mode

Clarity = Extent of clarity in teaching of the paper in online mode

Interaction = The extent of interaction with the teacher in the online mode of teaching for the paper

Material = The extent of study material that were made available relating to the content of the paper

Evaluation = The process of online evaluation (internal exams) in this paper

Network = The network at the end of the teacher during online teaching in this paper

Comparison = Your assessment about online teaching in comparison to direct classroom teaching

3

Semesester wise Feedback on line Teaching Department Earth Science Course M.Sc- Master of Science in Applied Geology Semester



Assam University, Silchar

Internal Quality Assurance Cell

The scores in each of the cells is the average taken over all the students of the concerned semester of the department who participated in the Feedback System in a 10 point scale.

Earth S	Earth Science, Sem : 3, Course : M.Sc- Master of Science in Applied Geology											
Paper Code	Ability	Coverage	Uniformity	Clarity	Interaction	Material	Online Evaluation	Network	Comparison	Average	Total Classes	
301	6.67	6.67	6.67	5.00	7.33	8.33	7.33	6.67	5.00	6.63	30	
302	7.33	6.67	7.33	6.00	6.67	8.33	7.33	6.67	6.00	6.93	23	
303	7.33	5.83	7.33	6.00	6.67	8.33	6.67	6.67	6.00	6.76	19	
304	7.33	6.67	7.33	6.00	7.33	8.33	7.33	6.67	6.00	7.00	20	

© Report is generated from online feedback system, IQAC, Assam University, Silchar

6.00

5.00

6.00

4.00

4.91

16

Ability = The ability of teacher to reach out to students through online mode

5.00

Coverage -The extent of coverage of the course through online teaching in this paper

Uniformity = Extent of uniformity in teaching the various units of the paper in online mode

Clarity = Extent of clarity in teaching of the paper in online mode

5.00

305

4.17

Interaction = The extent of interaction with the teacher in the online mode of teaching for the paper

4.00

5.00

Material = The extent of study material that were made available relating to the content of the paper

Evaluation = The process of online evaluation (internal exams) in this paper

Network = The network at the end of the teacher during online teaching in this paper

Comparison = Your assessment about online teaching in comparison to direct classroom teaching

MSc-Master of Science in Ecology

Semester 3

Semesester wise Feedback on line Teaching Department Ecology and Env. Science Course



Assam University, Silchar

Internal Quality Assurance Cell

The scores in each of the cells is the average taken over all the students of the concerned semester of the department who participated in the Feedback System in a 10 point scale.

Ecology and Env. Science, Sem : 3, Course : MSc-Master of Science in Ecology												
Paper Code	Ability	Coverage	Uniformity	Clarity	Interaction	Material	Online Evaluation	Network	Comparison	Average	Total Classes	
301	4.67	4.33	4.33	3.00	4.33	4.67	5.33	4.00	3.33	4.22	13	
302	5.33	5.33	4.33	4.33	5.00	6.00	5.00	4.33	4.33	4.89	13	
303	5.67	4.43	4.00	3.33	4.33	4.33	4.00	4.33	3.67	4.23	12	
304	5.33	3.70	4.00	3.67	3.67	4.67	4.33	3.33	3.33	4.00	8	
305	0.33	1.27	0.33	0.67	0.33	0.67	0.67	0.67	0.33	0.59	1	
306	2.67	2.50	1.33	1.67	2.00	1.33	1.33	1.33	1.67	1.76	1	

© Report is generated from online feedback system, IQAC, Assam University, Silchar

Ability = The ability of teacher to reach out to students through online mode

Coverage -The extent of coverage of the course through online teaching in this paper

Uniformity = Extent of uniformity in teaching the various units of the paper in online mode

Clarity = Extent of clarity in teaching of the paper in online mode

Interaction = The extent of interaction with the teacher in the online mode of teaching for the paper

Material = The extent of study material that were made available relating to the content of the paper

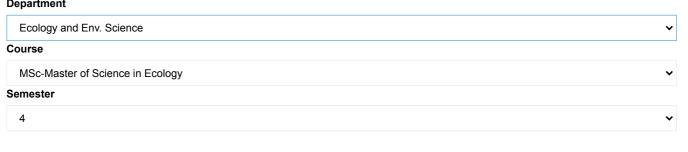
Evaluation = The process of online evaluation (internal exams) in this paper

Network = The network at the end of the teacher during online teaching in this paper

Comparison = Your assessment about online teaching in comparison to direct classroom teaching

Semesester wise Feedback on line Teaching

Department





Assam University, Silchar

Internal Quality Assurance Cell

The scores in each of the cells is the average taken over all the students of the concerned semester of the department who participated in the Feedback System in a 10 point scale.

Ecology and Env. Science, Sem: 4, Course: MSc-Master of Science in Ecology

Paper Code	Ability	Coverage	Uniformity	Clarity	Interaction	Material	Online Evaluation	Network	Comparison	Average	Total Classes
ECG 303 C	6.67	6.67	6.67	6.67	6.67	6.67	6.67	6.67	6.67	6.67	35
ECG 303 D	10.00	6.67	6.67	3.33	6.67	6.67	6.67	6.67	6.67	6.67	15
ECG 303 F	8.33	6.67	8.33	8.33	8.33	8.33	8.33	3.33	6.67	7.41	12
ECG 401	7.33	6.67	8.00	7.33	8.00	8.67	8.00	5.33	7.33	7.41	22
ECG 402	6.67	6.67	8.00	7.33	6.67	8.67	8.00	6.00	6.67	7.18	23
ECG 403 B	6.67	6.67	6.67	6.67	6.67	6.67	10.00	6.67	6.67	7.04	32

© Report is generated from online feedback system, IQAC, Assam University, Silchar

Ability = The ability of teacher to reach out to students through online mode

Coverage -The extent of coverage of the course through online teaching in this paper

Uniformity = Extent of uniformity in teaching the various units of the paper in online mode

Clarity = Extent of clarity in teaching of the paper in online mode

Interaction = The extent of interaction with the teacher in the online mode of teaching for the paper

Material = The extent of study material that were made available relating to the content of the paper

Evaluation = The process of online evaluation (internal exams) in this paper

Network = The network at the end of the teacher during online teaching in this paper

Comparison = Your assessment about online teaching in comparison to direct classroom teaching

Semesester wise Feedback on line Teaching Department Economics Course MA- Master of Arts in Economics Semester 3



Assam University, Silchar

Internal Quality Assurance Cell

The scores in each of the cells is the average taken over all the students of the concerned semester of the department who participated in the Feedback System in a 10 point scale.

Econor	Economics, Sem : 3, Course : MA- Master of Arts in Economics													
Paper Code	Ability	Coverage	Uniformity	Clarity	Interaction	Material	Online Evaluation	Network	Comparison	Average	Total Classes			
301	5.00	5.00	5.00	6.67	3.33	5.00	5.00	5.00	1.67	4.63	18			
302	5.00	5.00	5.00	5.00	6.67	6.67	5.00	5.00	3.33	5.18	18			
304	8.33	8.33	8.33	8.33	8.33	8.33	8.33	8.33	6.67	8.15	24			
305	6.67	6.67	6.67	6.67	6.67	6.67	6.67	6.67	3.33	6.30	20			
306	6.67	6.67	6.67	6.67	6.67	6.67	6.67	6.67	6.67	6.67	15			

© Report is generated from online feedback system, IQAC, Assam University, Silchar

6.67

5.00

5.00

3.33

5.18

18

Ability = The ability of teacher to reach out to students through online mode

5.00

Coverage -The extent of coverage of the course through online teaching in this paper

Uniformity = Extent of uniformity in teaching the various units of the paper in online mode

Clarity = Extent of clarity in teaching of the paper in online mode

5.00

307

5.00

Interaction = The extent of interaction with the teacher in the online mode of teaching for the paper

6.67

5.00

Material = The extent of study material that were made available relating to the content of the paper

Evaluation = The process of online evaluation (internal exams) in this paper

Network = The network at the end of the teacher during online teaching in this paper

Comparison = Your assessment about online teaching in comparison to direct classroom teaching

Semesester wise Feedback on line Teaching





Assam University, Silchar

Internal Quality Assurance Cell

The scores in each of the cells is the average taken over all the students of the concerned semester of the department who participated in the Feedback System in a 10 point scale.

Educat	Education, Sem : 3, Course : BScBEd												
Paper Code	Ability	Coverage	Uniformity	Clarity	Interaction	Material	Online Evaluation	Network	Comparison	Average	Total Classes		
302	10.00	6.67	6.67	10.00	10.00	10.00	6.67	6.67	6.67	8.15	37		
302 BSBH	5.00	6.67	5.00	5.00	5.00	5.00	5.00	5.00	5.00	5.18	23		
302 BSCH	10.00	6.67	10.00	10.00	6.67	10.00	6.67	6.67	6.67	8.15	38		
303	10.00	6.67	10.00	10.00	10.00	10.00	6.67	6.67	6.67	8.52	45		
303 BSBP	6.67	6.67	5.00	3.33	5.00	6.67	6.67	5.00	3.33	5.37	22		
303	6.67	6.67	6.67	5.00	6.67	6.67	5.00	5.00	5.00	5.93	24		

© Report is generated from online feedback system, IQAC, Assam University, Silchar

Ability = The ability of teacher to reach out to students through online mode

Coverage -The extent of coverage of the course through online teaching in this paper

Uniformity = Extent of uniformity in teaching the various units of the paper in online mode

Clarity = Extent of clarity in teaching of the paper in online mode

Interaction = The extent of interaction with the teacher in the online mode of teaching for the paper

Material = The extent of study material that were made available relating to the content of the paper

Evaluation = The process of online evaluation (internal exams) in this paper

Network = The network at the end of the teacher during online teaching in this paper

Comparison = Your assessment about online teaching in comparison to direct classroom teaching

BSCP

Semesester wise Feedback on line Teaching Department Education Course BScBEd Semester 4



Assam University, Silchar

Internal Quality Assurance Cell

The scores in each of the cells is the average taken over all the students of the concerned semester of the department who participated in the Feedback System in a 10 point scale.

Education	Education, Sem : 4, Course : BScBEd													
Paper Code	Ability	Coverage	Uniformity	Clarity	Interaction	Material	Online Evaluation	Network	Comparison	Average	Total Classes			
401CH	8.33	10.00	8.33	8.33	8.33	8.33	8.33	8.33	8.33	8.52	23			
401PH	6.67	6.67	6.67	6.67	6.67	6.67	6.67	6.67	6.67	6.67	15			
402MP	6.67	6.67	5.00	3.33	1.67	3.33	3.33	3.33	3.33	4.07	16			
402PP	3.33	6.67	3.33	3.33	3.33	3.33	3.33	3.33	3.33	3.70	15			
403TOM1	3.33	5.00	3.33	3.33	3.33	3.33	3.33	3.33	3.33	3.52	7			
403TOP1	3.33	5.00	3.33	3.33	3.33	3.33	3.33	3.33	3.33	3.52	8			

© Report is generated from online feedback system, IQAC, Assam University, Silchar

Ability = The ability of teacher to reach out to students through online mode

Coverage -The extent of coverage of the course through online teaching in this paper

Uniformity = Extent of uniformity in teaching the various units of the paper in online mode

Clarity = Extent of clarity in teaching of the paper in online mode

Interaction = The extent of interaction with the teacher in the online mode of teaching for the paper

Material = The extent of study material that were made available relating to the content of the paper

Evaluation = The process of online evaluation (internal exams) in this paper

Network = The network at the end of the teacher during online teaching in this paper

Semesester wise Feedback on line Teaching Department Education Course BScBEd Semester 5



Assam University, Silchar

Internal Quality Assurance Cell

The scores in each of the cells is the average taken over all the students of the concerned semester of the department who participated in the Feedback System in a 10 point scale.

Educat	Education, Sem : 5, Course : BScBEd												
Paper Code	Ability	Coverage	Uniformity	Clarity	Interaction	Material	Online Evaluation	Network	Comparison	Average	Total Classes		
501	6.67	6.10	6.00	5.67	5.67	6.00	6.00	5.67	6.00	5.97	19		
501 BSBH	5.33	6.20	5.67	5.67	5.33	5.33	5.33	5.67	5.67	5.58	15		
501 BSCH	7.67	6.10	6.67	7.33	7.67	7.33	6.67	7.33	7.33	7.12	24		
501 BSMH	10.00	6.67	10.00	10.00	10.00	10.00	6.67	3.33	3.33	7.78	25		
501 BSPH	6.67	5.83	4.00	4.00	4.00	6.67	5.00	5.00	5.00	5.13	17		
502	6.33	5.83	5.00	5.33	6.00	6.00	6.67	5.33	5.00	5.72	17		
502 BSBP	6.67	6.67	5.67	6.67	5.67	6.67	6.67	6.67	6.67	6.44	12		
502 BSBP (P)	6.67	6.67	5.67	6.00	6.33	6.67	7.00	5.67	6.33	6.33	17		
502 BSCP	6.33	6.40	6.00	6.00	6.00	5.67	5.67	5.67	6.00	5.97	16		
502 BSMP	5.67	5.57	5.00	5.00	5.00	6.00	5.67	5.67	5.00	5.40	20		
502 BSPP	7.33	6.67	6.67	6.00	7.33	7.33	5.33	6.00	6.67	6.59	31		

© Report is generated from online feedback system, IQAC, Assam University, Silchar

Ability = The ability of teacher to reach out to students through online mode

Coverage -The extent of coverage of the course through online teaching in this paper

Uniformity = Extent of uniformity in teaching the various units of the paper in online mode

Clarity = Extent of clarity in teaching of the paper in online mode

Interaction = The extent of interaction with the teacher in the online mode of teaching for the paper

Material = The extent of study material that were made available relating to the content of the paper

Evaluation = The process of online evaluation (internal exams) in this paper

Network = The network at the end of the teacher during online teaching in this paper

Comparison = Your assessment about online teaching in comparison to direct classroom teaching

Semesester wise Feedback on line Teaching Department Education Course BScBEd Semester 7



Assam University, Silchar

Internal Quality Assurance Cell

The scores in each of the cells is the average taken over all the students of the concerned semester of the department who participated in the Feedback System in a 10 point scale.

Educat	Education, Sem : 7, Course : BScBEd											
Paper Code	Ability	Coverage	Uniformity	Clarity	Interaction	Material	Online Evaluation	Network	Comparison	Average	Total Classes	
702 BSCH	6.67	6.67	10.00	10.00	10.00	10.00	6.67	3.33	6.67	7.78	32	
703 BSCH	10.00	6.67	10.00	10.00	10.00	6.67	6.67	6.67	6.67	8.15	33	
BSCH 701	10.00	6.67	6.67	10.00	10.00	10.00	6.67	6.67	3.33	7.78	30	

© Report is generated from online feedback system, IQAC, Assam University, Silchar

Ability = The ability of teacher to reach out to students through online mode

Coverage -The extent of coverage of the course through online teaching in this paper

Uniformity = Extent of uniformity in teaching the various units of the paper in online mode

Clarity = Extent of clarity in teaching of the paper in online mode

Interaction = The extent of interaction with the teacher in the online mode of teaching for the paper

Material = The extent of study material that were made available relating to the content of the paper

Evaluation = The process of online evaluation (internal exams) in this paper

Network = The network at the end of the teacher during online teaching in this paper

Comparison = Your assessment about online teaching in comparison to direct classroom teaching

Semesester wise Feedback on line Teaching Department Education Course BScBEd Semester



Assam University, Silchar

Internal Quality Assurance Cell

The scores in each of the cells is the average taken over all the students of the concerned semester of the department who participated in the Feedback System in a 10 point scale.

Educati	Education, Sem: 8, Course: BScBEd												
Paper Code	Ability	Coverage	Uniformity	Clarity	Interaction	Material	Online Evaluation	Network	Comparison	Average	Total Classes		
801CH	6.67	3.33	6.67	3.33	6.67	6.67	6.67	6.67	6.67	5.93	15		
801ZH	6.67	6.67	3.33	6.67	3.33	3.33	6.67	6.67	6.67	5.56	22		
802CH	10.00	10.00	10.00	10.00	10.00	6.67	6.67	6.67	6.67	8.52	30		
802ZH	6.67	6.67	3.33	6.67	3.33	6.67	3.33	6.67	3.33	5.18	22		

© Report is generated from online feedback system, IQAC, Assam University, Silchar

Ability = The ability of teacher to reach out to students through online mode

Coverage -The extent of coverage of the course through online teaching in this paper

Uniformity = Extent of uniformity in teaching the various units of the paper in online mode

Clarity = Extent of clarity in teaching of the paper in online mode

Interaction = The extent of interaction with the teacher in the online mode of teaching for the paper

Material = The extent of study material that were made available relating to the content of the paper

Evaluation = The process of online evaluation (internal exams) in this paper

Network = The network at the end of the teacher during online teaching in this paper

Comparison = Your assessment about online teaching in comparison to direct classroom teaching

Semesester wise Feedback on line Teaching Department Education Course MA in Education Semester 3



Assam University, Silchar

Internal Quality Assurance Cell

The scores in each of the cells is the average taken over all the students of the concerned semester of the department who participated in the Feedback System in a 10 point scale.

Educat	ion, Sem	: 3, Course	MA in Educa	ition							
Paper Code	Ability	Coverage	Uniformity	Clarity	Interaction	Material	Online Evaluation	Network	Comparison	Average	Total Classes
301	6.67	4.67	5.33	5.33	6.00	7.33	5.33	4.00	4.67	5.48	10
302	6.00	5.33	6.00	5.33	5.33	6.00	6.00	4.67	4.00	5.41	12
303	8.00	8.00	6.00	6.00	4.67	6.00	6.00	5.33	4.00	6.00	23
304	7.33	6.67	6.00	6.00	6.00	6.00	6.00	4.67	4.00	5.85	19

© Report is generated from online feedback system, IQAC, Assam University, Silchar

Ability = The ability of teacher to reach out to students through online mode

Coverage -The extent of coverage of the course through online teaching in this paper

Uniformity = Extent of uniformity in teaching the various units of the paper in online mode

Clarity = Extent of clarity in teaching of the paper in online mode

Interaction = The extent of interaction with the teacher in the online mode of teaching for the paper

Material = The extent of study material that were made available relating to the content of the paper

Evaluation = The process of online evaluation (internal exams) in this paper

Network = The network at the end of the teacher during online teaching in this paper

Comparison = Your assessment about online teaching in comparison to direct classroom teaching

Semesester wise Feedback on line Teaching Department Education Course MA in Education Semester 4



Assam University, Silchar

Internal Quality Assurance Cell

The scores in each of the cells is the average taken over all the students of the concerned semester of the department who participated in the Feedback System in a 10 point scale.

Education, Sem: 4, Course: MA in Education **Paper** Online Total Code Ability Coverage Uniformity Clarity Interaction Material **Evaluation** Network Comparison Average Classes 401 8.33 6.67 8.33 6.67 8.33 6.67 8.33 5.00 5.00 7.04 20 8.33 7.22 25 402 6.67 8.33 8.33 6.67 6.67 6.67 5.00 8.33 403 8.33 8.33 8.33 8.33 8.33 8.33 8.33 8.33 8.33 8.33 30 8.33 6.67 7.59 25 404 6.67 6.67 8.33 8.33 8.33 6.67 8.33 8.33 5.00 5.00 6.67 6.67 6.48 25 405 6.67 6.67 6.67 6.67

© Report is generated from online feedback system, IQAC, Assam University, Silchar

Ability = The ability of teacher to reach out to students through online mode

Coverage -The extent of coverage of the course through online teaching in this paper

Uniformity = Extent of uniformity in teaching the various units of the paper in online mode

Clarity = Extent of clarity in teaching of the paper in online mode

Interaction = The extent of interaction with the teacher in the online mode of teaching for the paper

Material = The extent of study material that were made available relating to the content of the paper

Evaluation = The process of online evaluation (internal exams) in this paper

Network = The network at the end of the teacher during online teaching in this paper

Semesester wise Feedback on line Teaching Department Education Course M.Ed Semester



Assam University, Silchar

Internal Quality Assurance Cell

The scores in each of the cells is the average taken over all the students of the concerned semester of the department who participated in the Feedback System in a 10 point scale.

Educat	ion, Sem	: 3, Course :	M.Ed								
Paper Code	Ability	Coverage	Uniformity	Clarity	Interaction	Material	Online Evaluation	Network	Comparison	Average	Total Classes
301	5.00	6.67	5.00	5.00	5.00	5.00	6.67	5.00	5.00	5.37	8
302	8.33	8.33	8.33	6.67	6.67	5.00	6.67	6.67	6.67	7.04	7
303A	8.33	8.33	10.00	8.33	8.33	5.00	6.67	6.67	8.33	7.78	15
304A	6.67	6.67	6.67	5.00	5.00	5.00	5.00	6.67	5.00	5.74	20
305	8.33	8.33	8.33	8.33	6.67	3.33	6.67	3.33	5.00	6.48	20

© Report is generated from online feedback system, IQAC, Assam University, Silchar

Ability = The ability of teacher to reach out to students through online mode

Coverage -The extent of coverage of the course through online teaching in this paper

Uniformity = Extent of uniformity in teaching the various units of the paper in online mode

Clarity = Extent of clarity in teaching of the paper in online mode

Interaction = The extent of interaction with the teacher in the online mode of teaching for the paper

Material = The extent of study material that were made available relating to the content of the paper

Evaluation = The process of online evaluation (internal exams) in this paper

Network = The network at the end of the teacher during online teaching in this paper

Comparison = Your assessment about online teaching in comparison to direct classroom teaching

Semesester wise Feedback on line Teaching

Department **Electronics and Communications Engg** Course B.Tech in Electronics and Communication Engineering Semester 3



Assam University, Silchar

Internal Quality Assurance Cell

The scores in each of the cells is the average taken over all the students of the concerned semester of the department who participated in the Feedback System in a 10 point scale.

Electro	nics and	Communica	tions Engg, S	Sem : 3, C	ourse : B.Tec	h in Electro	onics and Cor	mmunicatio	n Engineering		
Paper Code	Ability	Coverage	Uniformity	Clarity	Interaction	Material	Online Evaluation	Network	Comparison	Average	Total Classes
CC 01	2.33	4.43	3.33	4.33	4.33	4.33	4.33	5.67	3.33	4.05	11
CC 02	4.33	5.57	4.33	3.33	3.33	3.33	3.33	2.33	3.33	3.69	10
CF 01	4.33	4.43	3.33	2.33	2.33	3.33	4.33	3.33	2.33	3.34	17
CF 02	4.33	5.57	4.33	4.33	3.33	3.33	5.67	4.33	5.67	4.54	9
CF 03	3.33	5.57	2.33	3.33	4.33	4.33	4.33	3.33	3.33	3.80	13
CF 04	2.33	5.57	2.33	1.00	2.33	3.33	5.67	3.33	2.33	3.14	14
CF 05	4.33	5.57	3.33	3.33	1.00	3.33	2.33	4.33	3.33	3.43	14
CF 06	4.33	4.43	4.33	1.00	2.33	4.33	4.33	2.33	3.33	3.42	12

© Report is generated from online feedback system, IQAC, Assam University, Silchar

Ability = The ability of teacher to reach out to students through online mode

Coverage -The extent of coverage of the course through online teaching in this paper

Uniformity = Extent of uniformity in teaching the various units of the paper in online mode

Clarity = Extent of clarity in teaching of the paper in online mode

Interaction = The extent of interaction with the teacher in the online mode of teaching for the paper

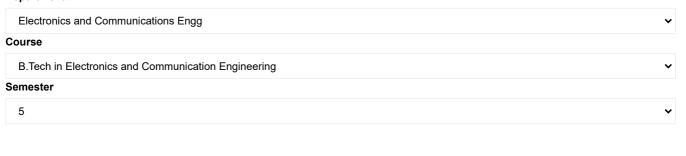
Material = The extent of study material that were made available relating to the content of the paper

Evaluation = The process of online evaluation (internal exams) in this paper

Network = The network at the end of the teacher during online teaching in this paper

Comparison = Your assessment about online teaching in comparison to direct classroom teaching

Semesester wise Feedback on line Teaching Department Electronics and Communications Engg





Assam University, Silchar

Internal Quality Assurance Cell

The scores in each of the cells is the average taken over all the students of the concerned semester of the department who participated in the Feedback System in a 10 point scale.

Electro	Electronics and Communications Engg, Sem : 5, Course : B.Tech in Electronics and Communication Engineering											
Paper Code	Ability	Coverage	Uniformity	Clarity	Interaction	Material	Online Evaluation	Network	Comparison	Average	Total Classes	
CC 10	6.67	6.67	6.67	6.67	6.67	6.67	6.67	6.67	6.67	6.67	20	
CC 11	6.67	6.67	6.67	6.67	6.67	6.67	6.67	6.67	6.67	6.67	20	
CC 12	6.67	6.67	6.67	6.67	6.67	6.67	6.67	3.33	6.67	6.30	20	
CC 13	3.33	3.33	3.33	3.33	3.33	3.33	3.33	3.33	3.33	3.33	5	
CC 14	10.00	10.00	10.00	10.00	10.00	10.00	10.00	10.00	10.00	10.00	30	
CC 15	6.67	6.67	6.67	6.67	6.67	6.67	6.67	6.67	6.67	6.67	10	
CC 16	3.33	6.67	6.67	6.67	6.67	6.67	6.67	6.67	6.67	6.30	10	
CC 17	3.33	3.33	3.33	3.33	3.33	3.33	3.33	3.33	3.33	3.33	1	
CC 18	3.33	6.67	6.67	6.67	6.67	6.67	6.67	6.67	6.67	6.30	30	
EL 01	10.00	6.67	6.67	6.67	6.67	6.67	6.67	6.67	6.67	7.04	30	

© Report is generated from online feedback system, IQAC, Assam University, Silchar

Ability = The ability of teacher to reach out to students through online mode

Coverage -The extent of coverage of the course through online teaching in this paper

Uniformity = Extent of uniformity in teaching the various units of the paper in online mode

Clarity = Extent of clarity in teaching of the paper in online mode

Interaction = The extent of interaction with the teacher in the online mode of teaching for the paper

Material = The extent of study material that were made available relating to the content of the paper

Evaluation = The process of online evaluation (internal exams) in this paper

Network = The network at the end of the teacher during online teaching in this paper

Comparison = Your assessment about online teaching in comparison to direct classroom teaching

B.Tech in Electronics and Communication Engineering

Course

Semester 7

Semesester wise Feedback on line Teaching Department Electronics and Communications Engg





Assam University, Silchar

Internal Quality Assurance Cell

The scores in each of the cells is the average taken over all the students of the concerned semester of the department who participated in the Feedback System in a 10 point scale.

Electro	nics and	Communica	tions Engg, S	em : 7, C	ourse : B.Tec	h in Electro	onics and Cor	nmunicatio	n Engineering		
Paper Code	Ability	Coverage	Uniformity	Clarity	Interaction	Material	Online Evaluation	Network	Comparison	Average	Total Classes
703	3.33	3.33	3.33	3.33	3.33	3.33	6.67	6.67	0.00	3.70	25
704	0.00	0.00	0.00	0.00	0.00	3.33	0.00	0.00	0.00	0.37	1

© Report is generated from online feedback system, IQAC, Assam University, Silchar

Ability = The ability of teacher to reach out to students through online mode

Coverage -The extent of coverage of the course through online teaching in this paper

Uniformity = Extent of uniformity in teaching the various units of the paper in online mode

Clarity = Extent of clarity in teaching of the paper in online mode

Interaction = The extent of interaction with the teacher in the online mode of teaching for the paper

Material = The extent of study material that were made available relating to the content of the paper

Evaluation = The process of online evaluation (internal exams) in this paper

Network = The network at the end of the teacher during online teaching in this paper

Comparison = Your assessment about online teaching in comparison to direct classroom teaching

Semesester wise Feedback on line Teaching Department English Course MA-Master of Arts in English Semester 2



Assam University, Silchar

Internal Quality Assurance Cell

The scores in each of the cells is the average taken over all the students of the concerned semester of the department who participated in the Feedback System in a 10 point scale.

English	ո, Sem : 2	2, Course : N	//A-Master of	Arts in En	glish
		1	1	1	1

Paper Code	Ability	Coverage	Uniformity	Clarity	Interaction	Material	Online Evaluation	Network	Comparison	Average	Total Classes
E-201	3.33	6.67	6.67	3.33	6.67	3.33	6.67	3.33	3.33	4.81	40
E-202	3.33	6.67	6.67	6.67	3.33	3.33	3.33	6.67	3.33	4.81	45
E-203	3.33	6.67	3.33	6.67	3.33	6.67	3.33	3.33	3.33	4.44	40
E-204	3.33	6.67	6.67	3.33	3.33	6.67	3.33	3.33	6.67	4.81	45
E-205	3.33	6.67	6.67	3.33	3.33	6.67	3.33	6.67	3.33	4.81	50

© Report is generated from online feedback system, IQAC, Assam University, Silchar

Ability = The ability of teacher to reach out to students through online mode

Coverage -The extent of coverage of the course through online teaching in this paper

Uniformity = Extent of uniformity in teaching the various units of the paper in online mode

Clarity = Extent of clarity in teaching of the paper in online mode

Interaction = The extent of interaction with the teacher in the online mode of teaching for the paper

Material = The extent of study material that were made available relating to the content of the paper

Evaluation = The process of online evaluation (internal exams) in this paper

Network = The network at the end of the teacher during online teaching in this paper

Semesester wise Feedback on line Teaching Department English Course MA-Master of Arts in English Semester 3



Assam University, Silchar

Internal Quality Assurance Cell

The scores in each of the cells is the average taken over all the students of the concerned semester of the department who participated in the Feedback System in a 10 point scale.

English	ı, Sem : 3	, Course : M	A-Master of A	Arts in En	glish						
Paper Code	Ability	Coverage	Uniformity	Clarity	Interaction	Material	Online Evaluation	Network	Comparison	Average	Total Classes
301	6.67	6.10	6.67	6.67	7.33	5.67	7.67	5.67	4.00	6.27	41
302	7.67	7.23	7.33	7.67	7.33	6.67	7.33	6.00	5.00	6.91	36
303	6.67	6.10	7.33	7.33	6.67	6.67	7.33	5.00	4.00	6.34	29
304 A	8.33	6.67	8.33	8.33	8.33	6.67	8.33	5.00	3.33	7.04	43
304 C	9.00	7.77	9.00	9.00	9.00	9.00	9.00	9.00	7.67	8.71	44
305	7.67	7.77	6.67	7.33	7.67	6.67	7.33	6.00	5.00	6.90	41

© Report is generated from online feedback system, IQAC, Assam University, Silchar

Ability = The ability of teacher to reach out to students through online mode

Coverage -The extent of coverage of the course through online teaching in this paper

Uniformity = Extent of uniformity in teaching the various units of the paper in online mode

Clarity = Extent of clarity in teaching of the paper in online mode

Interaction = The extent of interaction with the teacher in the online mode of teaching for the paper

Material = The extent of study material that were made available relating to the content of the paper

Evaluation = The process of online evaluation (internal exams) in this paper

Network = The network at the end of the teacher during online teaching in this paper

Comparison = Your assessment about online teaching in comparison to direct classroom teaching

Semesester wise Feedback on line Teaching Department English Course MA-Master of Arts in English Semester 4



Assam University, Silchar

Internal Quality Assurance Cell

The scores in each of the cells is the average taken over all the students of the concerned semester of the department who participated in the Feedback System in a 10 point scale.

English	n, Sem : 4	, Course : M	A-Master of A	Arts in En	glish						
Paper Code	Ability	Coverage	Uniformity	Clarity	Interaction	Material	Online Evaluation	Network	Comparison	Average	Total Classes
E-401	8.00	7.67	7.67	8.00	8.33	8.00	7.67	7.00	7.00	7.70	47
E-402	8.00	8.33	8.00	8.33	8.33	7.33	7.33	7.33	6.67	7.74	51
E-403	8.00	7.33	7.67	7.33	7.33	7.67	7.33	6.67	7.00	7.37	47
E- 404A	8.33	7.77	7.33	8.33	8.33	7.67	7.67	7.67	7.67	7.86	48
E- 404B	6.67	6.67	6.67	6.67	6.67	6.67	6.67	6.67	6.67	6.67	45
E- 404C	7.33	7.33	8.00	7.33	7.33	6.67	6.67	6.00	6.67	7.04	43
E- 404D	6.67	6.67	6.67	6.67	6.67	6.67	6.67	6.67	6.67	6.67	45
E-	6.67	6.67	6.67	6.67	6.67	6.67	6.67	6.67	6.67	6.67	45

© Report is generated from online feedback system, IQAC, Assam University, Silchar

7.67

7.33

7.00

7.33

7.52

46

Ability = The ability of teacher to reach out to students through online mode

7.33

Coverage -The extent of coverage of the course through online teaching in this paper

Uniformity = Extent of uniformity in teaching the various units of the paper in online mode

Clarity = Extent of clarity in teaching of the paper in online mode

404E

E-405

7.67

7.67

Interaction = The extent of interaction with the teacher in the online mode of teaching for the paper

8.00

7.67

Material = The extent of study material that were made available relating to the content of the paper

Evaluation = The process of online evaluation (internal exams) in this paper

Network = The network at the end of the teacher during online teaching in this paper

Comparison = Your assessment about online teaching in comparison to direct classroom teaching

Semesester wise Feedback on line Teaching

Department Geography Course MA/MSc Semester 2



Assam University, Silchar

Internal Quality Assurance Cell

The scores in each of the cells is the average taken over all the students of the concerned semester of the department who participated in the Feedback System in a 10 point scale.

Geograph	y, Sem : :	2, Course : N	/IA/MSc								
Paper Code	Ability	Coverage	Uniformity	Clarity	Interaction	Material	Online Evaluation	Network	Comparison	Average	Total Classes
GEOCC- 201	6.67	6.67	6.67	3.33	6.67	6.67	6.67	6.67	6.67	6.30	20
GEOCC- 202	6.67	6.67	6.67	6.67	3.33	6.67	6.67	6.67	6.67	6.30	30
GEOCC- 205	6.67	6.67	6.67	6.67	6.67	6.67	6.67	6.67	6.67	6.67	20
GEOOC- 203	6.67	6.67	6.67	3.33	6.67	6.67	6.67	6.67	6.67	6.30	30
GEOOC- 204	6.67	6.67	6.67	6.67	6.67	10.00	6.67	6.67	6.67	7.04	20

© Report is generated from online feedback system, IQAC, Assam University, Silchar

Ability = The ability of teacher to reach out to students through online mode

Coverage -The extent of coverage of the course through online teaching in this paper

Uniformity = Extent of uniformity in teaching the various units of the paper in online mode

Clarity = Extent of clarity in teaching of the paper in online mode

Interaction = The extent of interaction with the teacher in the online mode of teaching for the paper

Material = The extent of study material that were made available relating to the content of the paper

Evaluation = The process of online evaluation (internal exams) in this paper

Network = The network at the end of the teacher during online teaching in this paper

Department is requested to place the report in the Department Affairs Committee(DAC) meeting and inform the Action Taken on the Feedback report to IQAC within 3 day from the receipt of the same.

Semesester wise Feedback on line Teaching





Assam University, Silchar

Internal Quality Assurance Cell

The scores in each of the cells is the average taken over all the students of the concerned semester of the department who participated in the Feedback System in a 10 point scale.

Geograph	Geography, Sem : 3, Course : MA/MSc												
Paper Code	Ability	Coverage	Uniformity	Clarity	Interaction	Material	Online Evaluation	Network	Comparison	Average	Total Classes		
GEOCC- 301	6.67	6.67	6.67	3.33	3.33	6.67	6.67	6.67	6.67	5.93	15		
GEOCC- 302	6.67	6.67	6.67	6.67	6.67	3.33	6.67	6.67	6.67	6.30	9		
GEOCC- 303	6.67	6.67	6.67	6.67	6.67	6.67	6.67	6.67	6.67	6.67	20		
GEOCC- 305	3.33	3.33	3.33	3.33	3.33	3.33	3.33	3.33	3.33	3.33	0		
GEOEC- 304	3.33	3.33	3.33	3.33	3.33	3.33	3.33	3.33	3.33	3.33	0		

© Report is generated from online feedback system, IQAC, Assam University, Silchar

Ability = The ability of teacher to reach out to students through online mode

Coverage -The extent of coverage of the course through online teaching in this paper

Uniformity = Extent of uniformity in teaching the various units of the paper in online mode

Clarity = Extent of clarity in teaching of the paper in online mode

Interaction = The extent of interaction with the teacher in the online mode of teaching for the paper

Material = The extent of study material that were made available relating to the content of the paper

Evaluation = The process of online evaluation (internal exams) in this paper

Network = The network at the end of the teacher during online teaching in this paper

Semesester wise Feedback on line Teaching Department Geography Course MA/MSc



Assam University, Silchar

Internal Quality Assurance Cell

The scores in each of the cells is the average taken over all the students of the concerned semester of the department who participated in the Feedback System in a 10 point scale.

Geograph	Geography, Sem : 4, Course : MA/MSc												
Paper Code	Ability	Coverage	Uniformity	Clarity	Interaction	Material	Online Evaluation	Network	Comparison	Average	Total Classes		
GEOCC- 401	6.67	6.67	6.67	10.00	6.67	10.00	10.00	6.67	3.33	7.41	10		
GEOCC- 402	10.00	10.00	10.00	10.00	10.00	10.00	10.00	6.67	6.67	9.26	15		
GEOCC- 403	10.00	6.67	10.00	6.67	6.67	10.00	6.67	6.67	6.67	7.78	7		
GEOCC- 404	10.00	10.00	10.00	10.00	10.00	10.00	10.00	10.00	6.67	9.63	20		

© Report is generated from online feedback system, IQAC, Assam University, Silchar

Ability = The ability of teacher to reach out to students through online mode

Coverage -The extent of coverage of the course through online teaching in this paper

Uniformity = Extent of uniformity in teaching the various units of the paper in online mode

Clarity = Extent of clarity in teaching of the paper in online mode

Semester

Interaction = The extent of interaction with the teacher in the online mode of teaching for the paper

Material = The extent of study material that were made available relating to the content of the paper

Evaluation = The process of online evaluation (internal exams) in this paper

Network = The network at the end of the teacher during online teaching in this paper

Semesester wise Feedback on line Teaching Department Hindi Course M.A. in Hindi Semester 2



Assam University, Silchar

Internal Quality Assurance Cell

The scores in each of the cells is the average taken over all the students of the concerned semester of the department who participated in the Feedback System in a 10 point scale.

Hindi,	Sem :	: 2,	Course:	M.A.	in Hindi
--------	-------	------	---------	------	----------

Paper Code	Ability	Coverage	Uniformity	Clarity	Interaction	Material	Online Evaluation	Network	Comparison	Average	Total Classes
201	10.00	8.33	10.00	9.33	10.00	9.33	10.00	9.33	9.33	9.52	70
202	10.00	9.43	9.00	10.00	9.33	9.33	9.33	10.00	9.33	9.53	70
204	10.00	9.43	9.33	10.00	9.33	10.00	10.00	9.33	10.00	9.71	70
205	10.00	9.43	9.33	10.00	9.33	9.33	9.33	9.33	9.33	9.49	70

© Report is generated from online feedback system, IQAC, Assam University, Silchar

Ability = The ability of teacher to reach out to students through online mode

Coverage -The extent of coverage of the course through online teaching in this paper

Uniformity = Extent of uniformity in teaching the various units of the paper in online mode

Clarity = Extent of clarity in teaching of the paper in online mode

Interaction = The extent of interaction with the teacher in the online mode of teaching for the paper

Material = The extent of study material that were made available relating to the content of the paper

Evaluation = The process of online evaluation (internal exams) in this paper

Network = The network at the end of the teacher during online teaching in this paper

Comparison = Your assessment about online teaching in comparison to direct classroom teaching

Semesester wise Feedback on line Teaching Department Hindi Course M.A. in Hindi Semester



Assam University, Silchar

Internal Quality Assurance Cell

The scores in each of the cells is the average taken over all the students of the concerned semester of the department who participated in the Feedback System in a 10 point scale.

Hindi,	Sem : 3,	Course : M.	A. in Hin	di

Paper Code	Ability	Coverage	Uniformity	Clarity	Interaction	Material	Online Evaluation	Network	Comparison	Average	Total Classes
301	6.67	6.67	6.67	6.67	6.67	6.67	6.67	5.00	5.00	6.30	19
302	8.33	6.67	6.67	6.67	6.67	6.67	6.67	5.00	6.67	6.67	16
303	6.67	6.67	5.00	5.00	5.00	6.67	6.67	3.33	5.00	5.56	6
304	5.00	6.67	6.67	5.00	6.67	6.67	6.67	3.33	3.33	5.56	10
305	8.33	8.33	6.67	8.33	6.67	6.67	6.67	5.00	5.00	6.85	25

© Report is generated from online feedback system, IQAC, Assam University, Silchar

Ability = The ability of teacher to reach out to students through online mode

Coverage -The extent of coverage of the course through online teaching in this paper

Uniformity = Extent of uniformity in teaching the various units of the paper in online mode

Clarity = Extent of clarity in teaching of the paper in online mode

Interaction = The extent of interaction with the teacher in the online mode of teaching for the paper

Material = The extent of study material that were made available relating to the content of the paper

Evaluation = The process of online evaluation (internal exams) in this paper

Network = The network at the end of the teacher during online teaching in this paper

Semesester wise Feedback on line Teaching Department Hindi Course M.A. in Hindi Semester 4



Assam University, Silchar

Internal Quality Assurance Cell

The scores in each of the cells is the average taken over all the students of the concerned semester of the department who participated in the Feedback System in a 10 point scale.

Hindi, S	Hindi, Sem : 4, Course : M.A. in Hindi													
Paper Code	Ability	Coverage	Uniformity	Clarity	Interaction	Material	Online Evaluation	Network	Comparison	Average	Total Classes			
401	6.67	6.67	7.67	6.67	6.67	6.67	6.67	6.67	6.67	6.78	23			
402	6.67	6.67	6.67	6.67	6.67	6.67	6.67	6.67	6.67	6.67	23			
403	6.67	6.67	6.67	6.67	6.67	6.67	6.67	6.67	6.67	6.67	32			
404	6.67	6.67	6.67	6.67	6.67	6.67	6.67	6.67	6.67	6.67	33			
405	6.67	6.67	6.67	6.67	6.67	6.67	6.67	6.67	6.67	6.67	33			

© Report is generated from online feedback system, IQAC, Assam University, Silchar

Ability = The ability of teacher to reach out to students through online mode

Coverage -The extent of coverage of the course through online teaching in this paper

Uniformity = Extent of uniformity in teaching the various units of the paper in online mode

Clarity = Extent of clarity in teaching of the paper in online mode

Interaction = The extent of interaction with the teacher in the online mode of teaching for the paper

Material = The extent of study material that were made available relating to the content of the paper

Evaluation = The process of online evaluation (internal exams) in this paper

Network = The network at the end of the teacher during online teaching in this paper

Semesester wise Feedback on line Teaching Department History Course MA-Master of Arts in History Semester 2



Assam University, Silchar

Internal Quality Assurance Cell

The scores in each of the cells is the average taken over all the students of the concerned semester of the department who participated in the Feedback System in a 10 point scale.

Paper Code	Ability	Coverage	Uniformity	Clarity	Interaction	Material	Online Evaluation	Network	Comparison	Average	Total Classes
201	7.33	7.33	6.00	6.67	6.00	7.33	6.67	6.67	5.33	6.59	48
202	6.67	6.67	6.00	6.00	6.00	6.67	6.00	6.67	5.33	6.22	41
203	7.67	6.67	6.67	6.67	6.67	6.67	6.67	6.67	6.67	6.78	51
204	7.33	6.67	6.00	6.67	6.00	6.00	6.67	6.00	5.33	6.30	47
205	6.67	6.67	6.67	6.67	6.00	6.00	6.00	6.67	6.00	6.37	43

© Report is generated from online feedback system, IQAC, Assam University, Silchar

Ability = The ability of teacher to reach out to students through online mode

Coverage -The extent of coverage of the course through online teaching in this paper

Uniformity = Extent of uniformity in teaching the various units of the paper in online mode

Clarity = Extent of clarity in teaching of the paper in online mode

Interaction = The extent of interaction with the teacher in the online mode of teaching for the paper

Material = The extent of study material that were made available relating to the content of the paper

Evaluation = The process of online evaluation (internal exams) in this paper

Network = The network at the end of the teacher during online teaching in this paper

Semesester wise Feedback on line Teaching Department History Course MA-Master of Arts in History Semester 3



Assam University, Silchar

Internal Quality Assurance Cell

The scores in each of the cells is the average taken over all the students of the concerned semester of the department who participated in the Feedback System in a 10 point scale.

						ш. то рол					
History	, Sem : 3	, Course : M	A-Master of A	rts in His	tory						
Paper Code	Ability	Coverage	Uniformity	Clarity	Interaction	Material	Online Evaluation	Network	Comparison	Average	Total Class

Paper Code	Ability	Coverage	Uniformity	Clarity	Interaction	Material	Online Evaluation	Network	Comparison	Average	Total Classes
301 An	6.67	6.67	6.67	6.67	3.33	6.67	6.67	3.33	3.33	5.56	29
301 Mo	6.67	6.67	6.67	6.67	3.33	3.33	6.67	3.33	3.33	5.18	19
302 An	10.00	6.67	10.00	6.67	6.67	6.67	6.67	3.33	3.33	6.67	25
302 Mo	6.67	10.00	6.67	10.00	6.67	6.67	10.00	10.00	10.00	8.52	21
303 An	6.67	6.67	10.00	6.67	10.00	3.33	6.67	3.33	3.33	6.30	24
303 Mo	6.67	6.67	6.67	6.67	3.33	6.67	3.33	6.67	6.67	5.93	28
304 An	6.67	6.67	6.67	6.67	3.33	3.33	3.33	3.33	6.67	5.18	19
304 Mo	6.67	3.33	6.67	3.33	6.67	10.00	6.67	3.33	6.67	5.93	23
305 An	6.67	6.67	3.33	6.67	3.33	6.67	6.67	6.67	6.67	5.93	27
305 Mo	6.67	6.67	6.67	6.67	6.67	3.33	6.67	3.33	6.67	5.93	22

© Report is generated from online feedback system, IQAC, Assam University, Silchar

Ability = The ability of teacher to reach out to students through online mode

Coverage -The extent of coverage of the course through online teaching in this paper

Uniformity = Extent of uniformity in teaching the various units of the paper in online mode

Clarity = Extent of clarity in teaching of the paper in online mode

Interaction = The extent of interaction with the teacher in the online mode of teaching for the paper

Material = The extent of study material that were made available relating to the content of the paper

Evaluation = The process of online evaluation (internal exams) in this paper

Network = The network at the end of the teacher during online teaching in this paper

Comparison = Your assessment about online teaching in comparison to direct classroom teaching

Semesester wise Feedback on line Teaching





Assam University, Silchar

Internal Quality Assurance Cell

The scores in each of the cells is the average taken over all the students of the concerned semester of the department who participated in the Feedback System in a 10 point scale.

Indian Comparative Literature, Sem : 3, Course : MA in Indian Comparative Literature

Paper Code	Ability	Coverage	Uniformity	Clarity	Interaction	Material	Online Evaluation	Network	Comparison	Average	Total Classes
301	6.67	6.67	6.67	6.67	5.00	6.67	6.67	5.00	6.67	6.30	45
302	6.67	6.67	6.67	6.67	6.67	6.67	6.67	5.00	6.67	6.48	45
303	7.67	6.67	6.67	6.67	7.67	6.67	6.67	4.33	6.67	6.63	30
304	6.67	6.67	6.67	6.67	6.67	6.67	6.67	5.00	6.67	6.48	45
305	6.67	6.67	6.67	6.67	6.67	6.67	6.67	6.67	6.67	6.67	45

© Report is generated from online feedback system, IQAC, Assam University, Silchar

Ability = The ability of teacher to reach out to students through online mode

Coverage -The extent of coverage of the course through online teaching in this paper

Uniformity = Extent of uniformity in teaching the various units of the paper in online mode

Clarity = Extent of clarity in teaching of the paper in online mode

Interaction = The extent of interaction with the teacher in the online mode of teaching for the paper

Material = The extent of study material that were made available relating to the content of the paper

Evaluation = The process of online evaluation (internal exams) in this paper

Network = The network at the end of the teacher during online teaching in this paper

3

Semesester wise Feedback on line Teaching Department Earth Science Course M.Sc- Master of Science in Applied Geology Semester



Assam University, Silchar

Internal Quality Assurance Cell

The scores in each of the cells is the average taken over all the students of the concerned semester of the department who participated in the Feedback System in a 10 point scale.

Earth S	Earth Science, Sem : 3, Course : M.Sc- Master of Science in Applied Geology												
Paper Code	Ability	Coverage	Uniformity	Clarity	Interaction	Material	Online Evaluation	Network	Comparison	Average	Total Classes		
301	6.67	6.67	6.67	5.00	7.33	8.33	7.33	6.67	5.00	6.63	30		
302	7.33	6.67	7.33	6.00	6.67	8.33	7.33	6.67	6.00	6.93	23		
303	7.33	5.83	7.33	6.00	6.67	8.33	6.67	6.67	6.00	6.76	19		
304	7.33	6.67	7.33	6.00	7.33	8.33	7.33	6.67	6.00	7.00	20		

© Report is generated from online feedback system, IQAC, Assam University, Silchar

6.00

5.00

6.00

4.00

4.91

16

Ability = The ability of teacher to reach out to students through online mode

5.00

Coverage -The extent of coverage of the course through online teaching in this paper

Uniformity = Extent of uniformity in teaching the various units of the paper in online mode

Clarity = Extent of clarity in teaching of the paper in online mode

5.00

305

4.17

Interaction = The extent of interaction with the teacher in the online mode of teaching for the paper

4.00

5.00


Material = The extent of study material that were made available relating to the content of the paper

Evaluation = The process of online evaluation (internal exams) in this paper

Network = The network at the end of the teacher during online teaching in this paper

Comparison = Your assessment about online teaching in comparison to direct classroom teaching

Semesester wise Feedback on line Teaching Department Library and lafe Science





Assam University, Silchar

Internal Quality Assurance Cell

The scores in each of the cells is the average taken over all the students of the concerned semester of the department who participated in the Feedback System in a 10 point scale.

Library and Info. Science, Sem : 2, Course : MLIS - Master of Library and Information Science

_						-					
Paper Code	Ability	Coverage	Uniformity	Clarity	Interaction	Material	Online Evaluation	Network	Comparison	Average	Total Classes
LIS201	8.33	6.67	5.00	5.00	6.67	6.67	5.00	5.00	3.33	5.74	60
LIS202	3.33	6.67	3.33	3.33	0.00	0.00	6.67	3.33	0.00	2.96	50
LIS203	6.67	6.67	3.33	3.33	3.33	6.67	6.67	6.67	3.33	5.18	60
LIS204	6.67	6.67	3.33	3.33	3.33	6.67	6.67	3.33	3.33	4.81	70
LIS205	8.33	6.67	5.00	5.00	8.33	6.67	5.00	5.00	3.33	5.93	60

© Report is generated from online feedback system, IQAC, Assam University, Silchar

Ability = The ability of teacher to reach out to students through online mode

Coverage -The extent of coverage of the course through online teaching in this paper

Uniformity = Extent of uniformity in teaching the various units of the paper in online mode

Clarity = Extent of clarity in teaching of the paper in online mode

Interaction = The extent of interaction with the teacher in the online mode of teaching for the paper

Material = The extent of study material that were made available relating to the content of the paper

Evaluation = The process of online evaluation (internal exams) in this paper

Network = The network at the end of the teacher during online teaching in this paper

Comparison = Your assessment about online teaching in comparison to direct classroom teaching

Semesester wise Feedback on line Teaching Department





Assam University, Silchar

Internal Quality Assurance Cell

The scores in each of the cells is the average taken over all the students of the concerned semester of the department who participated in the Feedback System in a 10 point scale.

Library and Info. Science, Sem: 3, Course: MLIS - Master of Library and Information Science

Paper Code	Ability	Coverage	Uniformity	Clarity	Interaction	Material	Online Evaluation	Network	Comparison	Average	Total Classes
301	8.33	7.33	7.67	7.33	8.00	8.00	7.67	7.33	6.00	7.52	46
302	7.33	7.00	6.67	6.67	7.00	7.33	6.67	6.33	6.00	6.78	48
303	2.33	2.67	3.00	3.00	2.67	3.00	2.33	2.67	2.67	2.70	13
304	6.33	5.67	6.33	6.00	6.67	6.00	5.33	6.00	5.33	5.96	31
305	2.33	3.00	2.33	2.33	2.33	2.33	3.00	2.33	2.00	2.44	13

© Report is generated from online feedback system, IQAC, Assam University, Silchar

Ability = The ability of teacher to reach out to students through online mode

Coverage -The extent of coverage of the course through online teaching in this paper

Uniformity = Extent of uniformity in teaching the various units of the paper in online mode

Clarity = Extent of clarity in teaching of the paper in online mode

Interaction = The extent of interaction with the teacher in the online mode of teaching for the paper

Material = The extent of study material that were made available relating to the content of the paper

Evaluation = The process of online evaluation (internal exams) in this paper

Network = The network at the end of the teacher during online teaching in this paper

Semesester wise Feedback on line Teaching Department Library and Info. Science Course MLIS - Master of Library and Information Science Semester 4



Assam University, Silchar

Internal Quality Assurance Cell

The scores in each of the cells is the average taken over all the students of the concerned semester of the department who participated in the Feedback System in a 10 point scale.

Library and Info. Science, Sem : 4, Course : MLIS - Master of Library and Information Science												
Paper Code	Ability	Coverage	Uniformity	Clarity	Interaction	Material	Online Evaluation	Network	Comparison	Average	Total Classes	
LIS401	9.00	7.13	7.67	7.67	8.00	8.67	7.67	6.67	6.67	7.68	34	
LIS402	7.00	6.20	6.33	7.00	7.00	7.00	7.67	7.67	5.67	6.84	27	
LIS403	8.00	7.63	9.00	7.67	6.67	8.00	6.67	6.33	6.33	7.37	32	
LIS404	8.67	7.63	8.67	7.67	8.00	7.67	7.67	7.67	7.00	7.85	32	
LIS405E4	8.00	7.13	7.00	7.00	7.67	8.00	7.67	7.67	6.33	7.38	32	

© Report is generated from online feedback system, IQAC, Assam University, Silchar

Ability = The ability of teacher to reach out to students through online mode

Coverage -The extent of coverage of the course through online teaching in this paper

Uniformity = Extent of uniformity in teaching the various units of the paper in online mode

Clarity = Extent of clarity in teaching of the paper in online mode

Interaction = The extent of interaction with the teacher in the online mode of teaching for the paper

Material = The extent of study material that were made available relating to the content of the paper

Evaluation = The process of online evaluation (internal exams) in this paper


Network = The network at the end of the teacher during online teaching in this paper

Comparison = Your assessment about online teaching in comparison to direct classroom teaching

M.Sc-Master of Science in Life Science and Bioinfo

Semester 3

Semesester wise Feedback on line Teaching Department Life Science and Bio-informatics Course





Assam University, Silchar

Internal Quality Assurance Cell

The scores in each of the cells is the average taken over all the students of the concerned semester of the department who participated in the Feedback System in a 10 point scale.

Life Sc	Life Science and Bio-informatics, Sem: 3, Course: M.Sc-Master of Science in Life Science and Bioinfo												
Paper Code	Ability	Coverage	Uniformity	Clarity	Interaction	Material	Online Evaluation	Network	Comparison	Average	Total Classes		
301	6.67	6.67	6.67	6.67	10.00	10.00	6.67	10.00	6.67	7.78	40		
302	3.33	3.33	3.33	3.33	1.67	0.00	3.33	3.33	3.33	2.78	5		
303	3.33	3.33	3.33	3.33	3.33	0.00	3.33	3.33	3.33	2.96	6		
304B	6.67	6.67	6.67	6.67	10.00	6.67	6.67	6.67	6.67	7.04	15		
305	0.00	0.00	0.00	0.00	0.00	0.00	0.00	0.00	0.00	0.00	1		
306	0.00	0.00	0.00	0.00	0.00	0.00	0.00	0.00	0.00	0.00	1		

© Report is generated from online feedback system, IQAC, Assam University, Silchar

Ability = The ability of teacher to reach out to students through online mode

Coverage -The extent of coverage of the course through online teaching in this paper

Uniformity = Extent of uniformity in teaching the various units of the paper in online mode

Clarity = Extent of clarity in teaching of the paper in online mode

Interaction = The extent of interaction with the teacher in the online mode of teaching for the paper

Material = The extent of study material that were made available relating to the content of the paper

Evaluation = The process of online evaluation (internal exams) in this paper

Network = The network at the end of the teacher during online teaching in this paper

Comparison = Your assessment about online teaching in comparison to direct classroom teaching

Semesester wise Feedback on line Teaching Department Manipuri Course MA - Master of Arts in Manipuri Semester 3



Assam University, Silchar

Internal Quality Assurance Cell

The scores in each of the cells is the average taken over all the students of the concerned semester of the department who participated in the Feedback System in a 10 point scale.

Paper Code	Ability	Coverage	Uniformity	Clarity	Interaction	Material	Online Evaluation	Network	Comparison	Average	Total Classes
301	8.33	6.67	8.33	10.00	6.67	8.33	6.67	6.67	6.67	7.59	40
302	8.33	6.67	8.33	8.33	6.67	6.67	8.33	6.67	5.00	7.22	15
303	6.67	6.67	6.67	6.67	8.33	6.67	8.33	6.67	8.33	7.22	10
304	6.67	6.67	8.33	6.67	6.67	5.00	8.33	6.67	5.00	6.67	9
305	8.33	6.67	6.67	6.67	8.33	5.00	8.33	8.33	6.67	7.22	24

© Report is generated from online feedback system, IQAC, Assam University, Silchar

Ability = The ability of teacher to reach out to students through online mode

Coverage -The extent of coverage of the course through online teaching in this paper

Uniformity = Extent of uniformity in teaching the various units of the paper in online mode

Clarity = Extent of clarity in teaching of the paper in online mode

Interaction = The extent of interaction with the teacher in the online mode of teaching for the paper

Material = The extent of study material that were made available relating to the content of the paper

Evaluation = The process of online evaluation (internal exams) in this paper

Network = The network at the end of the teacher during online teaching in this paper

Semesester wise Feedback on line Teaching Department Mass Communication





Assam University, Silchar

Internal Quality Assurance Cell

The scores in each of the cells is the average taken over all the students of the concerned semester of the department who participated in the Feedback System in a 10 point scale.

Mass Communication, Sem: 3, Course: MMC-Master of Mass Communication

Paper Code	Ability	Coverage	Uniformity	Clarity	Interaction	Material	Online Evaluation	Network	Comparison	Average	Total Classes
301	6.67	6.67	6.67	6.67	10.00	6.67	6.67	10.00	6.67	7.41	50
302	6.67	6.67	6.67	6.67	10.00	6.67	6.67	10.00	6.67	7.41	50
303	10.00	6.67	6.67	6.67	10.00	6.67	10.00	6.67	3.33	7.41	50
304	6.67	6.67	6.67	6.67	6.67	6.67	6.67	10.00	3.33	6.67	50

© Report is generated from online feedback system, IQAC, Assam University, Silchar

Ability = The ability of teacher to reach out to students through online mode

Coverage -The extent of coverage of the course through online teaching in this paper

Uniformity = Extent of uniformity in teaching the various units of the paper in online mode

Clarity = Extent of clarity in teaching of the paper in online mode

Interaction = The extent of interaction with the teacher in the online mode of teaching for the paper

Material = The extent of study material that were made available relating to the content of the paper

Evaluation = The process of online evaluation (internal exams) in this paper

Network = The network at the end of the teacher during online teaching in this paper

Comparison = Your assessment about online teaching in comparison to direct classroom teaching

Semesester wise Feedback on line Teaching Department Mass Communication Course MMC-Master of Mass Communication Semester 4



Assam University, Silchar

Internal Quality Assurance Cell

The scores in each of the cells is the average taken over all the students of the concerned semester of the department who participated in the Feedback System in a 10 point scale.

Mass C	ommunio	cation, Sem	: 4, Course : I	MMC-Mas	ter of Mass C	ommunica	tion				
Paper Code	Ability	Coverage	Uniformity	Clarity	Interaction	Material	Online Evaluation	Network	Comparison	Average	Total Classes
401	3.33	6.67	6.67	3.33	3.33	3.33	6.67	6.67	3.33	4.81	25
402	10.00	6.67	10.00	10.00	10.00	10.00	3.33	6.67	10.00	8.52	23
403	10.00	6.67	10.00	6.67	3.33	10.00	10.00	10.00	6.67	8.15	24
404 A	6.67	6.67	10.00	6.67	6.67	3.33	3.33	3.33	3.33	5.56	24
404 B	10.00	6.67	6.67	6.67	3.33	6.67	3.33	10.00	3.33	6.30	19
404 C	10.00	6.67	6.67	10.00	6.67	10.00	3.33	3.33	6.67	7.04	22
405	10.00	6.67	3.33	3.33	6.67	6.67	6.67	10.00	10.00	7.04	22
406	10.00	6.67	10.00	10.00	10.00	10.00	10.00	3.33	3.33	8.15	23
407 A	10.00	6.67	10.00	6.67	10.00	10.00	10.00	6.67	10.00	8.89	25
407 B	10.00	6.67	3.33	3.33	6.67	6.67	10.00	10.00	10.00	7.41	25
407 C	10.00	10.00	10.00	10.00	10.00	10.00	10.00	10.00	10.00	10.00	25

© Report is generated from online feedback system, IQAC, Assam University, Silchar

Ability = The ability of teacher to reach out to students through online mode

Coverage -The extent of coverage of the course through online teaching in this paper

Uniformity = Extent of uniformity in teaching the various units of the paper in online mode

Clarity = Extent of clarity in teaching of the paper in online mode

Interaction = The extent of interaction with the teacher in the online mode of teaching for the paper

Material = The extent of study material that were made available relating to the content of the paper

Evaluation = The process of online evaluation (internal exams) in this paper

Network = The network at the end of the teacher during online teaching in this paper

Comparison = Your assessment about online teaching in comparison to direct classroom teaching

Semesester wise Feedback on line Teaching Department Mathematics Course M.Sc-Master of Science in Mathematics Semester



Assam University, Silchar

Internal Quality Assurance Cell

The scores in each of the cells is the average taken over all the students of the concerned semester of the department who participated in the Feedback System in a 10 point scale.

Mathen	Mathematics, Sem : 3, Course : M.Sc-Master of Science in Mathematics												
Paper Code	Ability	Coverage	Uniformity	Clarity	Interaction	Material	Online Evaluation	Network	Comparison	Average	Total Classes		
301	9.00	8.67	8.67	8.00	8.67	8.67	8.00	8.67	8.00	8.48	31		
302	1.33	1.33	1.33	1.33	1.33	1.33	1.33	1.33	1.33	1.33	6		
303	9.33	8.83	9.00	9.33	9.33	9.00	9.00	9.00	8.67	9.05	13		
304	8.33	8.33	8.00	8.33	8.33	8.67	8.33	8.67	8.33	8.37	13		
	1												

© Report is generated from online feedback system, IQAC, Assam University, Silchar

9.00

8.67

8.67

8.67

8.93

37

Ability = The ability of teacher to reach out to students through online mode

9.00

Coverage -The extent of coverage of the course through online teaching in this paper

Uniformity = Extent of uniformity in teaching the various units of the paper in online mode

Clarity = Extent of clarity in teaching of the paper in online mode

3

305

9.33

9.00

Interaction = The extent of interaction with the teacher in the online mode of teaching for the paper

9.00

9.00

Material = The extent of study material that were made available relating to the content of the paper

Evaluation = The process of online evaluation (internal exams) in this paper

Network = The network at the end of the teacher during online teaching in this paper

Semesester wise Feedback on line Teaching Department Micro Biology Course MSc-Master of Science in Microbiology Semester



Assam University, Silchar

Internal Quality Assurance Cell

The scores in each of the cells is the average taken over all the students of the concerned semester of the department who participated in the Feedback System in a 10 point scale.

Micro Biology, Sem : 3, Course : MSc-Master of Science in Microbiology												
Paper Code	Ability	Coverage	Uniformity	Clarity	Interaction	Material	Online Evaluation	Network	Comparison	Average	Total Classes	
301	8.33	7.50	7.33	8.00	8.33	8.00	7.00	8.00	5.33	7.54	25	
302	8.33	7.50	8.00	7.33	8.67	8.33	7.00	8.00	5.00	7.57	26	
303	8.33	7.50	7.00	7.33	8.67	8.00	8.00	8.00	6.00	7.65	19	
304	8.33	7.50	7.33	7.33	8.00	8.67	7.33	8.00	6.00	7.61	21	

© Report is generated from online feedback system, IQAC, Assam University, Silchar

3.33

3.00

3.33

2.33

3.18

13

Ability = The ability of teacher to reach out to students through online mode

3.33

Coverage -The extent of coverage of the course through online teaching in this paper

Uniformity = Extent of uniformity in teaching the various units of the paper in online mode

Clarity = Extent of clarity in teaching of the paper in online mode

3.33

305

3.33

3

Interaction = The extent of interaction with the teacher in the online mode of teaching for the paper

3.33

3.33

Material = The extent of study material that were made available relating to the content of the paper

Evaluation = The process of online evaluation (internal exams) in this paper

Network = The network at the end of the teacher during online teaching in this paper

Semesester wise Feedback on line Teaching Department Micro Biology Course MSc-Master of Science in Microbiology Semester 4



Assam University, Silchar

Internal Quality Assurance Cell

The scores in each of the cells is the average taken over all the students of the concerned semester of the department who participated in the Feedback System in a 10 point scale.

Micro Biology, Sem : 4, Course : MSc-Master of Science in Microbiology												
Paper Code	Ability	Coverage	Uniformity	Clarity	Interaction	Material	Online Evaluation	Network	Comparison	Average	Total Classes	
MIBCC	10.00	10.00	10.00	10.00	10.00	10.00	10.00	10.00	10.00	10.00	29	
MIBCC 401	10.00	10.00	10.00	10.00	10.00	10.00	10.00	10.00	10.00	10.00	37	
MIBCC 402	10.00	10.00	10.00	10.00	10.00	10.00	10.00	10.00	10.00	10.00	37	
MIBCC 404	10.00	10.00	10.00	10.00	10.00	10.00	10.00	10.00	10.00	10.00	26	

© Report is generated from online feedback system, IQAC, Assam University, Silchar

Ability = The ability of teacher to reach out to students through online mode

Coverage -The extent of coverage of the course through online teaching in this paper

Uniformity = Extent of uniformity in teaching the various units of the paper in online mode

Clarity = Extent of clarity in teaching of the paper in online mode

Interaction = The extent of interaction with the teacher in the online mode of teaching for the paper

Material = The extent of study material that were made available relating to the content of the paper

Evaluation = The process of online evaluation (internal exams) in this paper

Network = The network at the end of the teacher during online teaching in this paper

Comparison = Your assessment about online teaching in comparison to direct classroom teaching

Semesester wise Feedback on line Teaching Department Performing Arts





Assam University, Silchar

Internal Quality Assurance Cell

The scores in each of the cells is the average taken over all the students of the concerned semester of the department who participated in the Feedback System in a 10 point scale.

Performing Arts, Sem : 1, Course : BPA-Bachelor of Performing Arts											
Paper Code	Ability	Coverage	Uniformity	Clarity	Interaction	Material	Online Evaluation	Network	Comparison	Average	Total Classes
BPA- AECC- 101	7.33	6.67	7.33	7.33	7.33	7.33	7.33	7.33	7.33	7.26	40
BPA- CC- 102	7.33	6.67	7.33	7.33	7.33	7.33	7.33	7.33	7.33	7.26	40
BPA- CC- 103	7.33	6.67	7.33	7.33	7.33	7.33	7.33	7.33	7.33	7.26	40
BPA- GE- 104	7.33	6.67	7.33	7.33	7.33	7.33	7.33	6.67	6.67	7.11	40

© Report is generated from online feedback system, IQAC, Assam University, Silchar

Ability = The ability of teacher to reach out to students through online mode

Coverage -The extent of coverage of the course through online teaching in this paper

Uniformity = Extent of uniformity in teaching the various units of the paper in online mode

Clarity = Extent of clarity in teaching of the paper in online mode

Interaction = The extent of interaction with the teacher in the online mode of teaching for the paper

Material = The extent of study material that were made available relating to the content of the paper

Evaluation = The process of online evaluation (internal exams) in this paper

Network = The network at the end of the teacher during online teaching in this paper

Department is requested to place the report in the Department Affairs Committee(DAC) meeting and inform the Action Taken on the Feedback report to IQAC within 3 day from the receipt of the same.

Semesester wise Feedback on line Teaching Department Performing Arts Course



BPA-Bachelor of Performing Arts



Assam University, Silchar

Internal Quality Assurance Cell

The scores in each of the cells is the average taken over all the students of the concerned semester of the department who participated in the Feedback System in a 10 point scale.

Performing Arts, Sem : 2, Course : BPA-Bachelor of Performing Arts												
Paper Code	Ability	Coverage	Uniformity	Clarity	Interaction	Material	Online Evaluation	Network	Comparison	Average	Total Classes	
BPA- AECC- 201	6.67	6.67	6.67	6.67	6.67	8.33	6.67	6.67	5.00	6.67	54	
BPA- CC- 202	10.00	10.00	10.00	10.00	10.00	10.00	10.00	10.00	10.00	10.00	50	
BPA- CC- 203	10.00	10.00	10.00	10.00	10.00	10.00	10.00	10.00	10.00	10.00	50	
BPA- GE- 204	6.67	6.67	6.67	6.67	6.67	6.67	6.67	6.67	6.67	6.67	50	

© Report is generated from online feedback system, IQAC, Assam University, Silchar

Ability = The ability of teacher to reach out to students through online mode

Coverage -The extent of coverage of the course through online teaching in this paper

Uniformity = Extent of uniformity in teaching the various units of the paper in online mode

Clarity = Extent of clarity in teaching of the paper in online mode

Interaction = The extent of interaction with the teacher in the online mode of teaching for the paper

Material = The extent of study material that were made available relating to the content of the paper

Evaluation = The process of online evaluation (internal exams) in this paper

Network = The network at the end of the teacher during online teaching in this paper

Department is requested to place the report in the Department Affairs Committee(DAC) meeting and inform the Action Taken on the Feedback report to IQAC within 3 day from the receipt of the same.

Semesester wise Feedback on line Teaching Department





Assam University, Silchar

Internal Quality Assurance Cell

The scores in each of the cells is the average taken over all the students of the concerned semester of the department who participated in the Feedback System in a 10 point scale.

Performing Arts, Sem: 3, Course: BPA-Bachelor of Performing Arts

Paper Code	Ability	Coverage	Uniformity	Clarity	Interaction	Material	Online Evaluation	Network	Comparison	Average	Total Classes
BPA- CC- 301	8.67	7.93	8.67	8.67	9.33	8.67	8.67	8.67	8.67	8.66	41
BPA- CC- 302	9.33	7.93	8.67	9.33	9.33	9.33	9.33	8.67	9.33	9.03	42
BPA- CC- 303	9.00	7.77	8.67	8.00	8.00	8.00	9.00	7.67	8.00	8.23	39
BPA- GE- 304	8.00	7.07	8.00	7.33	7.33	8.00	7.33	7.00	7.33	7.49	31
BPA- SEC- 305	9.33	8.33	8.67	8.67	8.67	9.33	9.33	8.67	9.33	8.93	39

© Report is generated from online feedback system, IQAC, Assam University, Silchar

Ability = The ability of teacher to reach out to students through online mode

Coverage -The extent of coverage of the course through online teaching in this paper

Uniformity = Extent of uniformity in teaching the various units of the paper in online mode

Clarity = Extent of clarity in teaching of the paper in online mode

Interaction = The extent of interaction with the teacher in the online mode of teaching for the paper

Material = The extent of study material that were made available relating to the content of the paper

Evaluation = The process of online evaluation (internal exams) in this paper

Network = The network at the end of the teacher during online teaching in this paper

Comparison = Your assessment about online teaching in comparison to direct classroom teaching

Semesester wise Feedback on line Teaching





Assam University, Silchar

Internal Quality Assurance Cell

The scores in each of the cells is the average taken over all the students of the concerned semester of the department who participated in the Feedback System in a 10 point scale.

Performing Arts, Sem: 5, Course: BPA-Bachelor of Performing Arts

Paper Code	Ability	Coverage	Uniformity	Clarity	Interaction	Material	Online Evaluation	Network	Comparison	Average	Total Classes
BPA- CC- 501	5.00	5.57	4.33	4.33	4.00	4.33	4.33	4.33	4.33	4.51	27
BPA- CC- 502	4.33	5.57	5.00	4.33	4.33	4.33	4.33	4.00	4.33	4.51	26
BPA- DSE- 503	3.33	5.57	4.00	4.00	4.33	5.67	4.33	5.00	4.00	4.47	28
BPA- DSE- 504	4.00	5.57	5.00	4.33	5.00	5.00	5.00	5.00	5.00	4.88	24

© Report is generated from online feedback system, IQAC, Assam University, Silchar

Ability = The ability of teacher to reach out to students through online mode

Coverage -The extent of coverage of the course through online teaching in this paper

Uniformity = Extent of uniformity in teaching the various units of the paper in online mode

Clarity = Extent of clarity in teaching of the paper in online mode

Interaction = The extent of interaction with the teacher in the online mode of teaching for the paper

Material = The extent of study material that were made available relating to the content of the paper

Evaluation = The process of online evaluation (internal exams) in this paper

Network = The network at the end of the teacher during online teaching in this paper

Department is requested to place the report in the Department Affairs Committee(DAC) meeting and inform the Action Taken on the Feedback report to IQAC within 3 day from the receipt of the same.

Semesester wise Feedback on line Teaching Department





Assam University, Silchar

Internal Quality Assurance Cell

The scores in each of the cells is the average taken over all the students of the concerned semester of the department who participated in the Feedback System in a 10 point scale.

Pharmac	eutical So	cience, Sem	: 2, Course :	B.Pharm							
Paper Code	Ability	Coverage	Uniformity	Clarity	Interaction	Material	Online Evaluation	Network	Comparison	Average	Total Classes
BP201T	6.67	6.67	6.67	6.67	6.67	6.67	6.67	6.67	6.67	6.67	40
BP202T	8.33	6.67	6.67	6.67	6.67	6.67	8.33	6.67	6.67	7.04	37
BP203T	6.67	6.67	6.67	6.67	6.67	6.67	6.67	6.67	6.67	6.67	39
BP204T	6.67	6.67	8.33	6.67	6.67	3.33	6.67	6.67	6.67	6.48	35
BP205T	6.67	6.67	6.67	6.67	6.67	6.67	8.33	6.67	6.67	6.85	40
BP206T	6.67	6.67	6.67	6.67	6.67	6.67	6.67	6.67	6.67	6.67	36
BP207P	6.67	6.67	6.67	6.67	8.33	8.33	8.33	6.67	8.33	7.41	7
BP208P	6.67	6.67	6.67	6.67	6.67	6.67	6.67	6.67	6.67	6.67	7
BP209P	6.67	6.67	6.67	6.67	6.67	6.67	6.67	6.67	6.67	6.67	6
BP210P	8.33	6.67	6.67	5.00	8.33	6.67	6.67	6.67	6.67	6.85	6

© Report is generated from online feedback system, IQAC, Assam University, Silchar

Ability = The ability of teacher to reach out to students through online mode

Coverage -The extent of coverage of the course through online teaching in this paper

Uniformity = Extent of uniformity in teaching the various units of the paper in online mode

Clarity = Extent of clarity in teaching of the paper in online mode

Interaction = The extent of interaction with the teacher in the online mode of teaching for the paper

Material = The extent of study material that were made available relating to the content of the paper

Evaluation = The process of online evaluation (internal exams) in this paper

Network = The network at the end of the teacher during online teaching in this paper

Comparison = Your assessment about online teaching in comparison to direct classroom teaching

Semesester wise Feedback on line Teaching Department





Assam University, Silchar

Internal Quality Assurance Cell

The scores in each of the cells is the average taken over all the students of the concerned semester of the department who participated in the Feedback System in a 10 point scale.

Pharmaceutical Science, Sem: 3, Course: B.Pharm

Paper Code	Ability	Coverage	Uniformity	Clarity	Interaction	Material	Online Evaluation	Network	Comparison	Average	Total Classes
301	6.00	6.40	6.00	5.67	5.33	6.67	6.67	4.67	4.00	5.71	36
302 P	5.67	6.20	6.00	5.67	5.33	6.33	6.33	4.67	4.33	5.61	23
303	6.33	6.17	6.00	6.00	5.67	5.67	6.00	5.33	5.00	5.80	46
304 P	6.33	5.83	5.67	6.00	6.00	6.33	6.33	5.00	5.00	5.83	33
308	0.00	0.00	0.00	0.00	0.00	0.00	0.00	0.00	0.00	0.00	15
309 P	0.00	0.00	0.00	0.00	0.00	0.00	0.00	0.00	0.00	0.00	30
310	0.00	0.00	0.00	0.00	0.00	0.00	0.00	3.33	0.00	0.37	10

© Report is generated from online feedback system, IQAC, Assam University, Silchar

Ability = The ability of teacher to reach out to students through online mode

Coverage -The extent of coverage of the course through online teaching in this paper

Uniformity = Extent of uniformity in teaching the various units of the paper in online mode

Clarity = Extent of clarity in teaching of the paper in online mode

Interaction = The extent of interaction with the teacher in the online mode of teaching for the paper

Material = The extent of study material that were made available relating to the content of the paper

Evaluation = The process of online evaluation (internal exams) in this paper

Network = The network at the end of the teacher during online teaching in this paper

Department is requested to place the report in the Department Affairs Committee(DAC) meeting and inform the Action Taken on the Feedback report to IQAC within 3 day from the receipt of the same.

Semesester wise Feedback on line Teaching





Assam University, Silchar

Internal Quality Assurance Cell

The scores in each of the cells is the average taken over all the students of the concerned semester of the department who participated in the Feedback System in a 10 point scale.

Pharmac	Pharmaceutical Science, Sem : 4, Course : B.Pharm												
Paper Code	Ability	Coverage	Uniformity	Clarity	Interaction	Material	Online Evaluation	Network	Comparison	Average	Total Classes		
BP401T	7.67	7.77	6.67	6.67	6.67	7.33	6.67	5.67	6.00	6.79	28		
BP402T	7.67	7.77	5.67	6.67	7.33	7.33	6.67	6.67	6.00	6.86	32		
BP403T	6.00	7.23	5.67	5.67	5.67	6.00	6.67	7.33	6.00	6.25	25		
BP404T	6.67	7.23	5.67	4.33	5.67	5.67	6.67	5.67	5.00	5.84	26		
BP405T	6.67	7.23	5.67	5.00	5.67	6.00	6.67	6.67	6.67	6.25	29		
BP406P	5.67	5.57	5.00	4.33	4.00	5.00	5.67	5.00	3.33	4.84	18		
BP407P	6.67	6.10	6.00	6.00	5.67	6.00	6.00	6.00	4.33	5.86	20		
BP408P	6.00	6.67	5.67	6.00	6.00	5.00	6.00	5.00	5.67	5.78	21		
BP409P	6.00	5.57	5.00	5.67	5.67	5.00	6.00	5.67	6.00	5.62	17		

© Report is generated from online feedback system, IQAC, Assam University, Silchar

Ability = The ability of teacher to reach out to students through online mode

Coverage -The extent of coverage of the course through online teaching in this paper

Uniformity = Extent of uniformity in teaching the various units of the paper in online mode

Clarity = Extent of clarity in teaching of the paper in online mode

Interaction = The extent of interaction with the teacher in the online mode of teaching for the paper

Material = The extent of study material that were made available relating to the content of the paper

Evaluation = The process of online evaluation (internal exams) in this paper

Network = The network at the end of the teacher during online teaching in this paper

Department is requested to place	ce the report in the Department Aff Feedback report to IQAC within 3	airs Committee(DAC) meeting ar day from the receipt of the same	nd inform the Action Taken on the e.

Semesester wise Feedback on line Teaching Department Pharmaceutical Science





Assam University, Silchar

Internal Quality Assurance Cell

The scores in each of the cells is the average taken over all the students of the concerned semester of the department who participated in the Feedback System in a 10 point scale.

Paper Code	Ability	Coverage	Uniformity	Clarity	Interaction	Material	Online Evaluation	Network	Comparison	Average	Total Classes
501	4.67	5.70	4.67	5.33	5.33	4.67	6.33	5.33	3.33	5.04	32
502 P	5.33	5.70	5.33	5.33	6.33	6.33	5.33	5.67	4.33	5.52	32
503	6.33	6.67	5.33	5.33	5.33	5.67	5.33	3.67	3.67	5.26	29
504 P	5.67	6.67	4.33	4.33	4.33	5.67	5.67	5.00	6.00	5.30	30
505	6.33	6.67	6.00	6.00	5.33	6.33	6.33	6.33	6.33	6.18	28
506 P	6.33	6.67	6.33	6.00	6.00	6.33	6.33	6.33	5.33	6.18	30
507	7.00	6.27	6.00	6.33	6.00	6.67	5.33	5.33	6.00	6.10	30
508 P	6.00	6.27	6.00	6.00	6.33	6.67	6.00	6.33	5.00	6.07	31
509	6.33	6.07	6.33	6.00	5.67	6.67	6.00	6.00	5.00	6.01	28

© Report is generated from online feedback system, IQAC, Assam University, Silchar

Ability = The ability of teacher to reach out to students through online mode

Coverage -The extent of coverage of the course through online teaching in this paper

Uniformity = Extent of uniformity in teaching the various units of the paper in online mode

Clarity = Extent of clarity in teaching of the paper in online mode

Interaction = The extent of interaction with the teacher in the online mode of teaching for the paper

Material = The extent of study material that were made available relating to the content of the paper

Evaluation = The process of online evaluation (internal exams) in this paper

Network = The network at the end of the teacher during online teaching in this paper

Department is requested to place the report in the Department Affairs Committee(DAC) meeting and inform the Action Taken on the Feedback report to IQAC within 3 day from the receipt of the same.

Semesester wise Feedback on line Teaching Department Pharmaceutical Science Course B.Pharm Semester 7



Assam University, Silchar

Internal Quality Assurance Cell

The scores in each of the cells is the average taken over all the students of the concerned semester of the department who participated in the Feedback System in a 10 point scale.

Pharmace	Pharmaceutical Science, Sem : 7, Course : B.Pharm											
Paper Code	Ability	Coverage	Uniformity	Clarity	Interaction	Material	Online Evaluation	Network	Comparison	Average	Total Classes	
BP701T	10.00	10.00	10.00	10.00	9.67	9.67	9.67	9.67	9.33	9.78	38	
BP702T	10.00	9.63	10.00	10.00	10.00	10.00	10.00	10.00	10.00	9.96	38	
BP703T	10.00	9.63	10.00	10.00	10.00	10.00	10.00	10.00	10.00	9.96	38	
BP704T	10.00	9.63	10.00	10.00	10.00	10.00	10.00	9.67	9.67	9.88	38	
BP705P	10.00	9.63	10.00	10.00	10.00	10.00	10.00	10.00	10.00	9.96	17	
BP706PS	10.00	10.00	10.00	10.00	10.00	10.00	10.00	10.00	10.00	10.00	19	

© Report is generated from online feedback system, IQAC, Assam University, Silchar

Ability = The ability of teacher to reach out to students through online mode

Coverage -The extent of coverage of the course through online teaching in this paper

Uniformity = Extent of uniformity in teaching the various units of the paper in online mode

Clarity = Extent of clarity in teaching of the paper in online mode

Interaction = The extent of interaction with the teacher in the online mode of teaching for the paper

Material = The extent of study material that were made available relating to the content of the paper

Evaluation = The process of online evaluation (internal exams) in this paper

Network = The network at the end of the teacher during online teaching in this paper

Semesester wise Feedback on line Teaching Department Pharmaceutical Science Course B.Pharm Semester



Assam University, Silchar

Internal Quality Assurance Cell

The scores in each of the cells is the average taken over all the students of the concerned semester of the department who participated in the Feedback System in a 10 point scale.

Pharmaceu	Pharmaceutical Science, Sem : 8, Course : B.Pharm											
Paper Code	Ability	Coverage	Uniformity	Clarity	Interaction	Material	Online Evaluation	Network	Comparison	Average	Total Classes	
BPHC801	3.33	6.67	3.33	3.33	3.33	6.67	6.67	5.00	1.67	4.44	13	
BPHC802	3.33	3.33	3.33	3.33	3.33	8.33	6.67	3.33	5.00	4.44	4	
BPHC803	3.33	6.67	3.33	3.33	3.33	6.67	3.33	5.00	1.67	4.07	14	
BPHC804	3.33	6.67	3.33	3.33	3.33	6.67	6.67	5.00	1.67	4.44	14	
BPHC805	5.00	6.67	3.33	3.33	3.33	6.67	6.67	3.33	3.33	4.63	14	
BPHC806	3.33	6.67	3.33	3.33	3.33	3.33	6.67	3.33	3.33	4.07	13	
BPHC807	3.33	6.67	3.33	3.33	3.33	6.67	3.33	3.33	3.33	4.07	5	

© Report is generated from online feedback system, IQAC, Assam University, Silchar

Ability = The ability of teacher to reach out to students through online mode

Coverage -The extent of coverage of the course through online teaching in this paper

Uniformity = Extent of uniformity in teaching the various units of the paper in online mode

Clarity = Extent of clarity in teaching of the paper in online mode

Interaction = The extent of interaction with the teacher in the online mode of teaching for the paper

Material = The extent of study material that were made available relating to the content of the paper

Evaluation = The process of online evaluation (internal exams) in this paper

Network = The network at the end of the teacher during online teaching in this paper

Semesester wise Feedback on line Teaching Department Philosophy Course MA-Master of Arts in Philosophy Semester 2



Assam University, Silchar

Internal Quality Assurance Cell

The scores in each of the cells is the average taken over all the students of the concerned semester of the department who participated in the Feedback System in a 10 point scale.

Philosophy, Sem : 2, Course : MA-Master of Arts in Philosophy	ıy
---	----

Paper Code	Ability	Coverage	Uniformity	Clarity	Interaction	Material	Online Evaluation	Network	Comparison	Average	Total Classes
PHIC 201	10.00	10.00	10.00	10.00	10.00	10.00	10.00	10.00	10.00	10.00	50
PHIC 202	10.00	10.00	10.00	10.00	10.00	10.00	10.00	10.00	10.00	10.00	50
PHIC 205	10.00	10.00	10.00	10.00	10.00	10.00	10.00	10.00	10.00	10.00	50
PHIO 204	10.00	10.00	10.00	10.00	10.00	10.00	10.00	10.00	10.00	10.00	50

© Report is generated from online feedback system, IQAC, Assam University, Silchar

Ability = The ability of teacher to reach out to students through online mode

Coverage -The extent of coverage of the course through online teaching in this paper

Uniformity = Extent of uniformity in teaching the various units of the paper in online mode

Clarity = Extent of clarity in teaching of the paper in online mode

Interaction = The extent of interaction with the teacher in the online mode of teaching for the paper

Material = The extent of study material that were made available relating to the content of the paper

Evaluation = The process of online evaluation (internal exams) in this paper

Network = The network at the end of the teacher during online teaching in this paper

12/7/2020 IQAC admin

Semesester wise Feedback on line Teaching Department Philosophy Course MA-Master of Arts in Philosophy Semester 3



Assam University, Silchar

Internal Quality Assurance Cell

The scores in each of the cells is the average taken over all the students of the concerned semester of the department who participated in the Feedback System in a 10 point scale.

Philoso	Philosophy, Sem : 3, Course : MA-Master of Arts in Philosophy											
Paper Code	Ability	Coverage	Uniformity	Clarity	Interaction	Material	Online Evaluation	Network	Comparison	Average	Total Classes	
301	10.00	8.33	10.00	8.33	8.67	9.33	9.33	9.33	8.67	9.11	48	
302	9.33	7.93	9.33	9.33	9.33	9.33	9.33	8.00	8.33	8.92	46	
303	9.67	8.73	10.00	9.67	9.67	9.33	9.67	8.67	8.33	9.30	48	
304 A	10.00	6.67	6.67	6.67	10.00	10.00	10.00	6.67	6.67	8.15	70	
304 B	9.33	8.33	8.67	8.67	9.67	9.33	9.67	8.67	8.67	9.00	45	
304 B	9.33	8.33	8.67	8.67	9.67	9.33	9.67	8.67	8.67	9.00	45	

© Report is generated from online feedback system, IQAC, Assam University, Silchar

9.67

9.67

8.67

8.67

9.14

44

Ability = The ability of teacher to reach out to students through online mode

9.33

Coverage -The extent of coverage of the course through online teaching in this paper

Uniformity = Extent of uniformity in teaching the various units of the paper in online mode

Clarity = Extent of clarity in teaching of the paper in online mode

9.33

305

7.93

Interaction = The extent of interaction with the teacher in the online mode of teaching for the paper

9.67

9.33

Material = The extent of study material that were made available relating to the content of the paper

Evaluation = The process of online evaluation (internal exams) in this paper

Network = The network at the end of the teacher during online teaching in this paper

Comparison = Your assessment about online teaching in comparison to direct classroom teaching

Semesester wise Feedback on line Teaching Department Philosophy Course MA-Master of Arts in Philosophy Semester 4



Assam University, Silchar

Internal Quality Assurance Cell

The scores in each of the cells is the average taken over all the students of the concerned semester of the department who participated in the Feedback System in a 10 point scale.

Paper Code	Ability	Coverage	Uniformity	Clarity	Interaction	Material	Online Evaluation	Network	Comparison	Average	Total Classes
PHIC 401	10.00	6.67	6.67	10.00	10.00	10.00	10.00	6.67	6.67	8.52	52
PHIC 402	10.00	10.00	6.67	6.67	10.00	10.00	6.67	10.00	10.00	8.89	45
PHIC 403	6.67	10.00	10.00	6.67	6.67	10.00	10.00	6.67	10.00	8.52	56
PHIC 405	10.00	10.00	6.67	10.00	6.67	10.00	6.67	10.00	10.00	8.89	40
PHIE 404	10.00	10.00	6.67	10.00	10.00	6.67	6.67	10.00	10.00	8.89	47

© Report is generated from online feedback system, IQAC, Assam University, Silchar

Ability = The ability of teacher to reach out to students through online mode

Coverage -The extent of coverage of the course through online teaching in this paper

Uniformity = Extent of uniformity in teaching the various units of the paper in online mode

Clarity = Extent of clarity in teaching of the paper in online mode

Interaction = The extent of interaction with the teacher in the online mode of teaching for the paper

Material = The extent of study material that were made available relating to the content of the paper

Evaluation = The process of online evaluation (internal exams) in this paper

Network = The network at the end of the teacher during online teaching in this paper

Department is requested to place the report in the Department Affairs Committee(DAC) meeting and inform the Action Taken on the Feedback report to IQAC within 3 day from the receipt of the same.

Semesester wise Feedback on line Teaching Department Physics Course M.Sc- Master of Science in Physics Semester 3



Assam University, Silchar

Internal Quality Assurance Cell

The scores in each of the cells is the average taken over all the students of the concerned semester of the department who participated in the Feedback System in a 10 point scale.

Physics, Sem: 3, Course: M.Sc- Master of Science	in Physics
--	------------

Paper Code	Ability	Coverage	Uniformity	Clarity	Interaction	Material	Online Evaluation	Network	Comparison	Average	Total Classes
301	6.00	5.83	5.33	5.00	5.33	6.67	6.33	5.33	5.33	5.68	22
302	5.67	5.63	6.00	5.33	6.00	6.00	6.00	5.00	5.00	5.63	29
303	6.33	7.07	6.33	6.33	6.33	6.33	7.33	6.00	6.00	6.45	28
304 A	8.00	8.13	7.67	7.00	7.67	7.33	7.33	7.00	7.00	7.46	22
304 B	6.67	5.93	5.67	6.67	6.33	6.67	6.33	5.33	5.33	6.10	20
305 A	6.67	6.67	6.67	6.33	6.33	7.00	6.33	6.00	6.00	6.44	12
305 B	6.00	5.40	5.33	5.00	5.33	5.33	5.00	5.00	5.33	5.30	12

© Report is generated from online feedback system, IQAC, Assam University, Silchar

Ability = The ability of teacher to reach out to students through online mode

Coverage -The extent of coverage of the course through online teaching in this paper

Uniformity = Extent of uniformity in teaching the various units of the paper in online mode

Clarity = Extent of clarity in teaching of the paper in online mode

Interaction = The extent of interaction with the teacher in the online mode of teaching for the paper

Material = The extent of study material that were made available relating to the content of the paper

Evaluation = The process of online evaluation (internal exams) in this paper

Network = The network at the end of the teacher during online teaching in this paper

Department is requested to place the report in the Department Affairs Committee(DAC) meeting and inform the Action Taken on the Feedback report to IQAC within 3 day from the receipt of the same.

Semesester wise Feedback on line Teaching Department Physics Course M.Sc- Master of Science in Physics Semester 4



Assam University, Silchar

Internal Quality Assurance Cell

The scores in each of the cells is the average taken over all the students of the concerned semester of the department who participated in the Feedback System in a 10 point scale.

Physics, S	em : 4, C	ourse : M.Sc	- Master of So	cience in	Physics						
Paper Code	Ability	Coverage	Uniformity	Clarity	Interaction	Material	Online Evaluation	Network	Comparison	Average	Total Classes
PHY401	4.33	4.43	4.33	3.33	3.33	4.33	6.67	2.33	1.00	3.79	11
PHY402	3.33	7.77	7.67	7.67	7.67	7.67	7.67	6.67	6.67	6.97	14
PHY403	4.33	3.33	4.33	2.33	2.33	3.33	1.00	3.33	1.00	2.81	13
PHY404A	0.00	0.00	3.33	0.00	3.33	3.33	0.00	0.00	0.00	1.11	10
PHY404B	3.33	3.33	3.33	3.33	3.33	3.33	3.33	3.33	3.33	3.33	4
PHY405A	6.67	6.67	6.67	3.33	3.33	3.33	6.67	0.00	0.00	4.07	15
PHY405B	8.33	6.67	8.33	8.33	8.33	8.33	6.67	8.33	6.67	7.78	11

© Report is generated from online feedback system, IQAC, Assam University, Silchar

Ability = The ability of teacher to reach out to students through online mode

Coverage -The extent of coverage of the course through online teaching in this paper

Uniformity = Extent of uniformity in teaching the various units of the paper in online mode

Clarity = Extent of clarity in teaching of the paper in online mode

Interaction = The extent of interaction with the teacher in the online mode of teaching for the paper

Material = The extent of study material that were made available relating to the content of the paper

Evaluation = The process of online evaluation (internal exams) in this paper

Network = The network at the end of the teacher during online teaching in this paper

Semesester wise Feedback on line Teaching Department Political Science Course



Assam University, Silchar

Internal Quality Assurance Cell

The scores in each of the cells is the average taken over all the students of the concerned semester of the department who participated in the Feedback System in a 10 point scale.

Political Science, Sem : 2, Course : MA-Master of Arts in Political Science											
Paper Code	Ability	Coverage	Uniformity	Clarity	Interaction	Material	Online Evaluation	Network	Comparison	Average	Total Classes
201	10.00	10.00	10.00	6.67	3.33	10.00	10.00	6.67	3.33	7.78	49
202	6.67	6.67	6.67	6.67	6.67	6.67	6.67	3.33	3.33	5.93	49
203	6.67	6.67	6.67	6.67	3.33	6.67	6.67	3.33	3.33	5.56	48
204	10.00	6.67	10.00	6.67	6.67	10.00	6.67	6.67	6.67	7.78	51

© Report is generated from online feedback system, IQAC, Assam University, Silchar

6.67

6.67

3.33

3.33

5.93

48

Ability = The ability of teacher to reach out to students through online mode

6.67

Coverage -The extent of coverage of the course through online teaching in this paper

Uniformity = Extent of uniformity in teaching the various units of the paper in online mode

Clarity = Extent of clarity in teaching of the paper in online mode

MA-Master of Arts in Political Science

Semester 2

205

6.67

6.67

Interaction = The extent of interaction with the teacher in the online mode of teaching for the paper

6.67

6.67

Material = The extent of study material that were made available relating to the content of the paper

Evaluation = The process of online evaluation (internal exams) in this paper

Network = The network at the end of the teacher during online teaching in this paper

12/4/2020 IQAC admin

Semesester wise Feedback on line Teaching Department Political Science Course MA-Master of Arts in Political Science Semester



Assam University, Silchar

Internal Quality Assurance Cell

The scores in each of the cells is the average taken over all the students of the concerned semester of the department who participated in the Feedback System in a 10 point scale.

Political Science, Sem : 3, Course : MA-Master of Arts in Political Science											
Paper Code	Ability	Coverage	Uniformity	Clarity	Interaction	Material	Online Evaluation	Network	Comparison	Average	Total Classes
301	7.33	7.10	6.00	6.33	6.33	6.33	8.00	5.33	5.33	6.45	36
302	7.67	7.10	6.67	6.33	6.67	6.33	7.67	5.67	6.33	6.71	39
303	7.33	6.90	6.33	7.00	6.00	6.67	7.00	5.00	5.33	6.40	34
304 B	8.67	7.63	8.00	8.00	7.67	7.00	8.00	6.67	6.67	7.59	40
304 C	6.67	6.67	6.67	6.67	3.33	6.67	6.67	3.33	3.33	5.56	19
305	8.33	7.33	7.67	7.33	7.67	7.00	7.67	5.67	6.00	7.18	40

© Report is generated from online feedback system, IQAC, Assam University, Silchar

Ability = The ability of teacher to reach out to students through online mode

Coverage -The extent of coverage of the course through online teaching in this paper

Uniformity = Extent of uniformity in teaching the various units of the paper in online mode

Clarity = Extent of clarity in teaching of the paper in online mode

Interaction = The extent of interaction with the teacher in the online mode of teaching for the paper

Material = The extent of study material that were made available relating to the content of the paper

Evaluation = The process of online evaluation (internal exams) in this paper

Network = The network at the end of the teacher during online teaching in this paper

Comparison = Your assessment about online teaching in comparison to direct classroom teaching

Semesester wise Feedback on line Teaching Department Political Science Course MA-Master of Arts in Political Science



Assam University, Silchar

Internal Quality Assurance Cell

The scores in each of the cells is the average taken over all the students of the concerned semester of the department who participated in the Feedback System in a 10 point scale.

Politica	Political Science, Sem : 4, Course : MA-Master of Arts in Political Science										
Paper Code	Ability	Coverage	Uniformity	Clarity	Interaction	Material	Online Evaluation	Network	Comparison	Average	Total Classes
401	7.00	7.20	7.00	6.67	6.67	6.67	7.33	5.67	5.67	6.65	24
402	7.33	7.33	7.00	6.33	6.67	7.00	7.33	5.33	5.33	6.63	24
403	8.00	7.60	7.67	7.33	7.33	8.00	7.33	6.67	6.67	7.40	26
404B	7.33	7.33	8.00	8.00	8.67	8.00	8.67	6.67	7.33	7.78	31
404C	6.00	5.83	5.33	5.33	5.33	6.00	7.33	5.33	6.00	5.83	20

© Report is generated from online feedback system, IQAC, Assam University, Silchar

7.00

6.67

6.00

6.00

6.71

20

Ability = The ability of teacher to reach out to students through online mode

6.67

Coverage -The extent of coverage of the course through online teaching in this paper

Uniformity = Extent of uniformity in teaching the various units of the paper in online mode

Clarity = Extent of clarity in teaching of the paper in online mode

7.07

405

7.33

Semester 4

Interaction = The extent of interaction with the teacher in the online mode of teaching for the paper

7.00

6.67

Material = The extent of study material that were made available relating to the content of the paper

Evaluation = The process of online evaluation (internal exams) in this paper

Network = The network at the end of the teacher during online teaching in this paper

Semesester wise Feedback on line Teaching Department Sanskrit Course MA - Master of Arts in Sanskrit Semester 3



Assam University, Silchar

Internal Quality Assurance Cell

The scores in each of the cells is the average taken over all the students of the concerned semester of the department who participated in the Feedback System in a 10 point scale.

Sanskrit, Sei	n : 3. Course	: MA - Master	of Arts in Sanskrit
---------------	---------------	---------------	---------------------

Paper Code	Ability	Coverage	Uniformity	Clarity	Interaction	Material	Online Evaluation	Network	Comparison	Average	Total Classes
301	8.33	6.67	6.33	6.33	6.33	8.00	8.33	5.67	6.33	6.93	16
302	9.33	8.67	9.33	8.67	9.33	9.00	9.00	8.00	9.00	8.93	29
303	7.00	6.00	6.67	7.33	7.00	7.00	7.33	6.33	6.67	6.81	15
304 A	9.33	9.33	8.67	9.33	9.33	8.67	9.33	9.33	9.33	9.18	28
304 B	10.00	8.33	8.33	8.33	8.33	8.33	8.33	8.33	8.33	8.52	35
304 C	3.33	2.23	2.33	2.33	3.33	4.33	6.67	2.33	4.33	3.47	9
305	8.67	8.33	7.67	8.33	8.33	8.00	8.33	7.33	7.00	8.00	24

© Report is generated from online feedback system, IQAC, Assam University, Silchar

Ability = The ability of teacher to reach out to students through online mode

Coverage -The extent of coverage of the course through online teaching in this paper

Uniformity = Extent of uniformity in teaching the various units of the paper in online mode

Clarity = Extent of clarity in teaching of the paper in online mode

Interaction = The extent of interaction with the teacher in the online mode of teaching for the paper

Material = The extent of study material that were made available relating to the content of the paper

Evaluation = The process of online evaluation (internal exams) in this paper

Network = The network at the end of the teacher during online teaching in this paper

Department is requested to place the report in the Department Affairs Committee(DAC) meeting and inform the Action Taken on the Feedback report to IQAC within 3 day from the receipt of the same.

12/4/2020 IQAC admin

Semesester wise Feedback on line Teaching Department Social Work Course BSW - Bachelor of Social Work Semester 3



Assam University, Silchar

Internal Quality Assurance Cell

The scores in each of the cells is the average taken over all the students of the concerned semester of the department who participated in the Feedback System in a 10 point scale.

Paper Code	Ability	Coverage	Uniformity	Clarity	Interaction	Material	Online Evaluation	Network	Comparison	Average	Total Classes
301	4.33	3.33	3.33	3.33	3.33	4.33	3.33	3.33	3.33	3.56	115
302	7.00	7.07	7.00	7.00	7.00	7.00	7.00	6.33	6.67	6.90	29
303	7.33	6.67	6.67	7.00	6.33	6.67	6.67	5.00	6.00	6.48	19
304	7.33	7.07	6.67	6.67	6.67	6.67	6.67	5.33	6.67	6.64	55

© Report is generated from online feedback system, IQAC, Assam University, Silchar

Ability = The ability of teacher to reach out to students through online mode

Coverage -The extent of coverage of the course through online teaching in this paper

Uniformity = Extent of uniformity in teaching the various units of the paper in online mode

Clarity = Extent of clarity in teaching of the paper in online mode

Interaction = The extent of interaction with the teacher in the online mode of teaching for the paper

Material = The extent of study material that were made available relating to the content of the paper

Evaluation = The process of online evaluation (internal exams) in this paper

Network = The network at the end of the teacher during online teaching in this paper

Comparison = Your assessment about online teaching in comparison to direct classroom teaching

12/4/2020 IQAC admin

Semesester wise Feedback on line Teaching Department Social Work Course BSW - Bachelor of Social Work Semester 5



Assam University, Silchar

Internal Quality Assurance Cell

The scores in each of the cells is the average taken over all the students of the concerned semester of the department who participated in the Feedback System in a 10 point scale.

Social Work, Se	em : 5, Course	: BSW - Bachelor	of Social Work
-----------------	----------------	------------------	----------------

Paper Code	Ability	Coverage	Uniformity	Clarity	Interaction	Material	Online Evaluation	Network	Comparison	Average	Total Classes
501	6.67	3.33	3.33	3.33	6.67	6.67	6.67	6.67	0.00	4.81	15
502	6.67	6.67	3.33	3.33	6.67	3.33	3.33	6.67	3.33	4.81	40
503	6.67	6.67	6.67	3.33	3.33	3.33	3.33	6.67	3.33	4.81	35
504	3.33	6.67	3.33	3.33	3.33	3.33	6.67	3.33	3.33	4.07	25

© Report is generated from online feedback system, IQAC, Assam University, Silchar

Ability = The ability of teacher to reach out to students through online mode

Coverage -The extent of coverage of the course through online teaching in this paper

Uniformity = Extent of uniformity in teaching the various units of the paper in online mode

Clarity = Extent of clarity in teaching of the paper in online mode

Interaction = The extent of interaction with the teacher in the online mode of teaching for the paper

Material = The extent of study material that were made available relating to the content of the paper

Evaluation = The process of online evaluation (internal exams) in this paper

Network = The network at the end of the teacher during online teaching in this paper

Comparison = Your assessment about online teaching in comparison to direct classroom teaching

Semesester wise Feedback on line Teaching Department Sociology Course Master of Arts in Sociology Semester 4



Assam University, Silchar

Internal Quality Assurance Cell

The scores in each of the cells is the average taken over all the students of the concerned semester of the department who participated in the Feedback System in a 10 point scale.

Sociology, Sem : 4, Course : Master of Arts in Sociology											
Paper Code	Ability	Coverage	Uniformity	Clarity	Interaction	Material	Online Evaluation	Network	Comparison	Average	Total Classes
SOC401	10.00	10.00	10.00	10.00	10.00	10.00	10.00	10.00	10.00	10.00	50
SOC402	10.00	10.00	10.00	10.00	10.00	10.00	10.00	10.00	10.00	10.00	55
SOC403	10.00	10.00	10.00	10.00	10.00	10.00	10.00	10.00	10.00	10.00	60
SOC404	10.00	10.00	10.00	10.00	10.00	10.00	10.00	10.00	10.00	10.00	60
SOC405	10.00	10.00	10.00	10.00	10.00	10.00	10.00	10.00	10.00	10.00	56

© Report is generated from online feedback system, IQAC, Assam University, Silchar

Ability = The ability of teacher to reach out to students through online mode

Coverage -The extent of coverage of the course through online teaching in this paper

Uniformity = Extent of uniformity in teaching the various units of the paper in online mode

Clarity = Extent of clarity in teaching of the paper in online mode

Interaction = The extent of interaction with the teacher in the online mode of teaching for the paper

Material = The extent of study material that were made available relating to the content of the paper

Evaluation = The process of online evaluation (internal exams) in this paper

Network = The network at the end of the teacher during online teaching in this paper

Comparison = Your assessment about online teaching in comparison to direct classroom teaching

Semesester wise Feedback on line Teaching Department Statistics Course MSc-Master of Science in Statistics Semester 2



Assam University, Silchar

Internal Quality Assurance Cell

The scores in each of the cells is the average taken over all the students of the concerned semester of the department who participated in the Feedback System in a 10 point scale.

Paper Code	Ability	Coverage	Uniformity	Clarity	Interaction	Material	Online Evaluation	Network	Comparison	Average	Total Classes
201	10.00	8.33	8.33	8.33	10.00	10.00	10.00	8.33	6.67	8.89	38
202	10.00	10.00	8.33	8.33	6.67	10.00	10.00	6.67	6.67	8.52	40
203	10.00	6.67	10.00	10.00	10.00	10.00	10.00	6.67	6.67	8.89	40
204	8.33	8.33	8.33	8.33	8.33	10.00	8.33	6.67	6.67	8.15	35
205	10.00	10.00	10.00	10.00	6.67	10.00	8.33	6.67	6.67	8.70	36

© Report is generated from online feedback system, IQAC, Assam University, Silchar

Ability = The ability of teacher to reach out to students through online mode

Coverage -The extent of coverage of the course through online teaching in this paper

Uniformity = Extent of uniformity in teaching the various units of the paper in online mode

Clarity = Extent of clarity in teaching of the paper in online mode

Interaction = The extent of interaction with the teacher in the online mode of teaching for the paper

Material = The extent of study material that were made available relating to the content of the paper

Evaluation = The process of online evaluation (internal exams) in this paper

Network = The network at the end of the teacher during online teaching in this paper

Semesester wise Feedback on line Teaching Department Statistics Course MSc-Master of Science in Statistics Semester 3



Assam University, Silchar

Internal Quality Assurance Cell

The scores in each of the cells is the average taken over all the students of the concerned semester of the department who participated in the Feedback System in a 10 point scale.

Statistic	s, Sem :	3, Course	: MSc-M	aster of Sci	ence in S	Statistics

Paper Code	Ability	Coverage	Uniformity	Clarity	Interaction	Material	Online Evaluation	Network	Comparison	Average	Total Classes
301	6.33	7.07	5.00	5.00	6.67	7.00	7.00	5.00	3.00	5.78	39
302	8.00	7.87	7.33	7.00	7.33	9.00	8.00	7.33	5.00	7.43	44
303	6.67	6.67	6.33	6.00	7.33	8.33	6.67	6.00	4.00	6.44	41
304	7.33	7.50	6.33	6.67	7.00	6.67	6.33	6.33	4.00	6.46	47
305	9.33	8.33	8.33	9.67	8.33	7.33	6.67	7.00	6.33	7.93	45

© Report is generated from online feedback system, IQAC, Assam University, Silchar

Ability = The ability of teacher to reach out to students through online mode

Coverage -The extent of coverage of the course through online teaching in this paper

Uniformity = Extent of uniformity in teaching the various units of the paper in online mode

Clarity = Extent of clarity in teaching of the paper in online mode

Interaction = The extent of interaction with the teacher in the online mode of teaching for the paper

Material = The extent of study material that were made available relating to the content of the paper

Evaluation = The process of online evaluation (internal exams) in this paper

Network = The network at the end of the teacher during online teaching in this paper

Comparison = Your assessment about online teaching in comparison to direct classroom teaching

Semesester wise Feedback on line Teaching Department Urdu Course MA- Master of Arts in Urdu Semester 3



Assam University, Silchar

Internal Quality Assurance Cell

The scores in each of the cells is the average taken over all the students of the concerned semester of the department who participated in the Feedback System in a 10 point scale.

Urau, Se	m : 3, Cours	e: MA- Mas	ter of Arts in	ı Urau
	1	1	- 1	1

Paper Code	Ability	Coverage	Uniformity	Clarity	Interaction	Material	Online Evaluation	Network	Comparison	Average	Total Classes
301	10.00	10.00	6.67	6.67	10.00	10.00	6.67	6.67	6.67	8.15	13
302	10.00	6.67	10.00	10.00	6.67	6.67	6.67	6.67	6.67	7.78	12
303	10.00	6.67	10.00	10.00	10.00	6.67	6.67	6.67	6.67	8.15	15
304	10.00	10.00	10.00	10.00	6.67	3.33	6.67	3.33	6.67	7.41	13
305	10.00	3.33	10.00	10.00	6.67	6.67	6.67	6.67	6.67	7.41	10

© Report is generated from online feedback system, IQAC, Assam University, Silchar

Ability = The ability of teacher to reach out to students through online mode

Coverage -The extent of coverage of the course through online teaching in this paper

Uniformity = Extent of uniformity in teaching the various units of the paper in online mode

Clarity = Extent of clarity in teaching of the paper in online mode

Interaction = The extent of interaction with the teacher in the online mode of teaching for the paper

Material = The extent of study material that were made available relating to the content of the paper

Evaluation = The process of online evaluation (internal exams) in this paper

Network = The network at the end of the teacher during online teaching in this paper

Semesester wise Feedback on line Teaching Department Urdu Course MA- Master of Arts in Urdu Semester 4



Assam University, Silchar

Internal Quality Assurance Cell

The scores in each of the cells is the average taken over all the students of the concerned semester of the department who participated in the Feedback System in a 10 point scale.

Urdu, S	Urdu, Sem : 4, Course : MA- Master of Arts in Urdu												
Paper Code	Ability	Coverage	Uniformity	Clarity	Interaction	Material	Online Evaluation	Network	Comparison	Average	Total Classes		
401	10.00	6.67	8.33	8.33	6.67	5.00	10.00	8.33	8.33	7.96	24		
402	10.00	8.33	6.67	6.67	5.00	8.33	6.67	6.67	6.67	7.22	25		
403	10.00	6.67	10.00	10.00	6.67	8.33	6.67	8.33	6.67	8.15	25		
404	10.00	8.33	8.33	10.00	6.67	6.67	6.67	8.33	8.33	8.15	25		

6.67

8.33

8.33

8.33

8.15

28

© Report is generated from online feedback system, IQAC, Assam University, Silchar

Ability = The ability of teacher to reach out to students through online mode

10.00

 $\label{lem:coverage} \textbf{Coverage of the course through online teaching in this paper}$

Uniformity = Extent of uniformity in teaching the various units of the paper in online mode

Clarity = Extent of clarity in teaching of the paper in online mode

405

10.00

6.67

Interaction = The extent of interaction with the teacher in the online mode of teaching for the paper

8.33

6.67

Material = The extent of study material that were made available relating to the content of the paper

Evaluation = The process of online evaluation (internal exams) in this paper

Network = The network at the end of the teacher during online teaching in this paper

Semesester wise Feedback on line Teaching Department Visual Arts Course BVA-Bachelor of Visual Arts Semester 2



Assam University, Silchar

Internal Quality Assurance Cell

The scores in each of the cells is the average taken over all the students of the concerned semester of the department who participated in the Feedback System in a 10 point scale.

Paper Code	Ability	Coverage	Uniformity	Clarity	Interaction	Material	Online Evaluation	Network	Comparison	Average	Total Classes
BVFC 201	10.00	10.00	10.00	10.00	10.00	10.00	10.00	10.00	10.00	10.00	40
BVFC 202	10.00	10.00	10.00	10.00	10.00	10.00	10.00	10.00	10.00	10.00	40
BVFC 203	10.00	10.00	10.00	10.00	10.00	10.00	10.00	10.00	10.00	10.00	40
BVFC 204	10.00	10.00	10.00	10.00	10.00	10.00	10.00	10.00	10.00	10.00	40
BVFC 205	10.00	10.00	10.00	10.00	10.00	10.00	10.00	10.00	10.00	10.00	40

© Report is generated from online feedback system, IQAC, Assam University, Silchar

Ability = The ability of teacher to reach out to students through online mode

Coverage -The extent of coverage of the course through online teaching in this paper

Uniformity = Extent of uniformity in teaching the various units of the paper in online mode

Clarity = Extent of clarity in teaching of the paper in online mode

Interaction = The extent of interaction with the teacher in the online mode of teaching for the paper

Material = The extent of study material that were made available relating to the content of the paper

Evaluation = The process of online evaluation (internal exams) in this paper

Network = The network at the end of the teacher during online teaching in this paper

Department is requested to place the report in the Department Affairs Committee(DAC) meeting and inform the Action Taken on the Feedback report to IQAC within 3 day from the receipt of the same.

Semesester wise Feedback on line Teaching Department





Assam University, Silchar

Internal Quality Assurance Cell

The scores in each of the cells is the average taken over all the students of the concerned semester of the department who participated in the Feedback System in a 10 point scale.

Paper Code	Ability	Coverage	Uniformity	Clarity	Interaction	Material	Online Evaluation	Network	Comparison	Average	Total Classes
301 P	6.67	8.33	6.67	6.67	6.67	6.67	8.33	6.67	5.00	6.85	6
302 P	8.33	8.33	5.00	6.67	6.67	5.00	5.00	5.00	5.00	6.11	4
303 P	8.33	6.67	10.00	8.33	10.00	8.33	6.67	6.67	6.67	7.96	4
303 S	10.00	6.67	3.33	3.33	0.00	0.00	6.67	3.33	10.00	4.81	40
304 P	10.00	6.67	8.33	6.67	6.67	6.67	6.67	6.67	8.33	7.41	3
304 S	3.33	6.67	3.33	0.00	3.33	0.00	10.00	3.33	10.00	4.44	20
305 S	6.67	6.67	6.67	6.67	6.67	3.33	3.33	3.33	3.33	5.18	1

© Report is generated from online feedback system, IQAC, Assam University, Silchar

Ability = The ability of teacher to reach out to students through online mode

Coverage -The extent of coverage of the course through online teaching in this paper

Uniformity = Extent of uniformity in teaching the various units of the paper in online mode

Clarity = Extent of clarity in teaching of the paper in online mode

Interaction = The extent of interaction with the teacher in the online mode of teaching for the paper

Material = The extent of study material that were made available relating to the content of the paper

Evaluation = The process of online evaluation (internal exams) in this paper

Network = The network at the end of the teacher during online teaching in this paper

Semesester wise Feedback on line Teaching Department Visual Arts Course BVA-Bachelor of Visual Arts Semester 6



Assam University, Silchar

Internal Quality Assurance Cell

The scores in each of the cells is the average taken over all the students of the concerned semester of the department who participated in the Feedback System in a 10 point scale.

Visual A	Visual Arts, Sem : 6, Course : BVA-Bachelor of Visual Arts												
Paper Code	Ability	Coverage	Uniformity	Clarity	Interaction	Material	Online Evaluation	Network	Comparison	Average	Total Classes		
BVAC 602	0.00	6.67	0.00	0.00	0.00	0.00	0.00	0.00	0.00	0.74	2		
BVAC 603	0.00	6.67	0.00	0.00	0.00	0.00	0.00	0.00	0.00	0.74	2		
BVAC 605	0.00	0.00	0.00	0.00	0.00	3.33	3.33	0.00	3.33	1.11	5		

© Report is generated from online feedback system, IQAC, Assam University, Silchar

Ability = The ability of teacher to reach out to students through online mode

Coverage -The extent of coverage of the course through online teaching in this paper

Uniformity = Extent of uniformity in teaching the various units of the paper in online mode

Clarity = Extent of clarity in teaching of the paper in online mode

Interaction = The extent of interaction with the teacher in the online mode of teaching for the paper

Material = The extent of study material that were made available relating to the content of the paper

Evaluation = The process of online evaluation (internal exams) in this paper

Network = The network at the end of the teacher during online teaching in this paper

Comparison = Your assessment about online teaching in comparison to direct classroom teaching

Semesester wise Feedback on line Teaching Department Visual Arts Course MVA-Master of Visual Arts Semester 2



Assam University, Silchar

Internal Quality Assurance Cell

The scores in each of the cells is the average taken over all the students of the concerned semester of the department who participated in the Feedback System in a 10 point scale.

Visual A	Visual Arts, Sem : 2, Course : MVA-Master of Visual Arts												
Paper Code	Ability	Coverage	Uniformity	Clarity	Interaction	Material	Online Evaluation	Network	Comparison	Average	Total Classes		
MVAC 201	6.00	5.40	5.33	5.33	5.00	5.33	4.67	5.00	3.67	5.08	10		
MVAC 202	6.00	5.83	6.00	5.00	5.33	6.00	5.00	4.67	5.00	5.43	10		
MVAC 203	6.67	6.67	6.00	6.67	6.67	6.67	6.67	6.00	6.00	6.44	16		
MVAC 204	5.33	5.40	5.33	5.00	4.67	6.00	5.00	4.67	4.67	5.12	10		
MVAC 205	6.67	6.67	6.67	6.67	6.33	6.00	6.67	5.00	6.00	6.30	10		
MVPC 201	10.00	10.00	10.00	10.00	10.00	10.00	10.00	10.00	10.00	10.00	40		
MVPC 202	10.00	10.00	10.00	10.00	10.00	10.00	10.00	10.00	10.00	10.00	40		
MVPC 203	10.00	10.00	10.00	10.00	10.00	10.00	10.00	10.00	10.00	10.00	40		
MVPC 204	10.00	10.00	10.00	10.00	10.00	10.00	10.00	10.00	10.00	10.00	40		
MVPC 205	10.00	10.00	10.00	10.00	10.00	10.00	10.00	10.00	10.00	10.00	40		

© Report is generated from online feedback system, IQAC, Assam University, Silchar

Ability = The ability of teacher to reach out to students through online mode

Coverage -The extent of coverage of the course through online teaching in this paper

Uniformity = Extent of uniformity in teaching the various units of the paper in online mode
Clarity = Extent of clarity in teaching of the paper in online mode
Interaction = The extent of interaction with the teacher in the online mode of teaching for the paper
Material = The extent of study material that were made available relating to the content of the paper
Evaluation = The process of online evaluation (internal exams) in this paper
Network = The network at the end of the teacher during online teaching in this paper
Comparison = Your assessment about online teaching in comparison to direct classroom teaching

Semesester wise Feedback on line Teaching





Assam University, Silchar

Internal Quality Assurance Cell

The scores in each of the cells is the average taken over all the students of the concerned semester of the department who participated in the Feedback System in a 10 point scale.

						- '					
Visua	Arts, Sen	n : 3, Course	: MVA-Maste	r of Visua	al Arts						
Paper Code	Ability	Coverage	Uniformity	Clarity	Interaction	Material	Online Evaluation	Network	Comparison	Average	Total Class
301 A	1.67	0.00	0.00	3.33	1.67	0.00	0.00	0.00	0.00	0.74	0

Paper Code	Ability	Coverage	Uniformity	Clarity	Interaction	Material	Online Evaluation	Network	Comparison	Average	Total Classes
301 A	1.67	0.00	0.00	3.33	1.67	0.00	0.00	0.00	0.00	0.74	0
301 P	0.00	0.00	0.00	0.00	0.00	0.00	0.00	0.00	0.00	0.00	0
302 P	1.67	1.67	0.00	0.00	3.33	0.00	0.00	1.67	1.67	1.11	0
303 A	1.67	0.00	0.00	0.00	0.00	1.67	1.67	0.00	0.00	0.56	0
303 P	0.00	0.00	0.00	0.00	0.00	0.00	0.00	0.00	0.00	0.00	0
304 A	3.33	1.67	1.67	3.33	1.67	3.33	3.33	1.67	1.67	2.41	0
304 P	0.00	0.00	0.00	0.00	0.00	0.00	0.00	0.00	0.00	0.00	0
305 A	3.33	6.67	3.33	3.33	3.33	3.33	3.33	3.33	3.33	3.70	0
305 P	0.00	0.00	0.00	0.00	0.00	0.00	0.00	0.00	0.00	0.00	0

© Report is generated from online feedback system, IQAC, Assam University, Silchar

Ability = The ability of teacher to reach out to students through online mode

Coverage -The extent of coverage of the course through online teaching in this paper

Uniformity = Extent of uniformity in teaching the various units of the paper in online mode

Clarity = Extent of clarity in teaching of the paper in online mode

Interaction = The extent of interaction with the teacher in the online mode of teaching for the paper

Material = The extent of study material that were made available relating to the content of the paper

Evaluation = The process of online evaluation (internal exams) in this paper

Network = The network at the end of the teacher during online teaching in this paper

Semesester wise Feedback on line Teaching





Assam University, Silchar

Internal Quality Assurance Cell

The scores in each of the cells is the average taken over all the students of the concerned semester of the department who participated in the Feedback System in a 10 point scale.

Agricultural Engineering, Sem: 1, Course: B. Tech in Agricultural Engineering

Paper Code	Ability	Coverage	Uniformity	Clarity	Interaction	Material	Online Evaluation	Network	Comparison	Average	Total Classes
ASH- 101	7.67	7.27	7.33	7.33	7.33	7.67	7.00	7.00	6.33	7.21	14
ASH- 102	7.33	7.27	7.33	7.33	7.33	7.33	7.33	7.33	6.33	7.21	12
ASH- 103	8.33	7.63	8.00	7.67	8.00	8.00	8.00	7.67	7.00	7.81	16
ASH- 104	5.33	5.00	4.67	5.33	5.33	5.00	4.67	4.67	4.67	4.96	7
ASH- 105	5.00	5.00	5.00	6.00	5.33	5.00	5.00	4.00	4.67	5.00	8
ASH- 106	6.33	6.67	6.33	6.00	6.33	6.33	6.00	6.00	6.00	6.22	13

© Report is generated from online feedback system, IQAC, Assam University, Silchar

Ability = The ability of teacher to reach out to students through online mode

Coverage -The extent of coverage of the course through online teaching in this paper

Uniformity = Extent of uniformity in teaching the various units of the paper in online mode

Clarity = Extent of clarity in teaching of the paper in online mode

Interaction = The extent of interaction with the teacher in the online mode of teaching for the paper

Material = The extent of study material that were made available relating to the content of the paper

Evaluation = The process of online evaluation (internal exams) in this paper

Network = The network at the end of the teacher during online teaching in this paper

Comparison = Your assessment about online teaching in comparison to direct classroom teaching

Semesester wise Feedback on line Teaching Department Agricultural Engineering Course B. Tech in Agricultural Engineering



Assam University, Silchar

Internal Quality Assurance Cell

The scores in each of the cells is the average taken over all the students of the concerned semester of the department who participated in the Feedback System in a 10 point scale.

Agricultural Engineering	Som · 3 C	ource · R	Tach in Agricultur	al Engineering
Adricultural Engineering	. 5em : 5. C	ourse : b.	Tech in Adricultur	ai Engineering

Semester 3

Paper Code	Ability	Coverage	Uniformity	Clarity	Interaction	Material	Online Evaluation	Network	Comparison	Average	Total Classes
AE- 301	6.67	7.33	8.00	6.00	6.67	8.67	7.33	7.33	6.00	7.11	17
AE- 302	8.00	7.33	8.00	7.33	9.33	8.67	7.33	7.33	8.00	7.93	22
AE- 303	7.33	6.67	7.33	6.00	6.67	6.67	7.33	6.67	6.67	6.81	15
AE- 304	5.33	6.00	5.33	6.00	5.33	6.00	6.67	5.33	6.67	5.85	12
ASH- 301	6.00	6.67	6.00	6.00	7.33	7.33	7.33	6.00	7.33	6.67	12
ASH- 302	9.33	9.33	9.33	9.33	9.33	8.67	8.67	7.33	8.00	8.81	35
ASH- 303	6.67	6.67	6.00	7.33	7.33	6.67	7.33	7.33	6.67	6.89	16
ASH- 304	6.00	6.00	5.33	4.67	6.00	6.00	6.67	4.00	6.00	5.63	12

© Report is generated from online feedback system, IQAC, Assam University, Silchar

Ability = The ability of teacher to reach out to students through online mode

Coverage -The extent of coverage of the course through online teaching in this paper

Uniformity = Extent of uniformity in teaching the various units of the paper in online mode

Clarity = Extent of clarity in teaching of the paper in online mode

Interaction = The extent of interaction with the teacher in the online mode of teaching for the paper

Material = The extent of study material that were made available relating to the content of the paper

Evaluation = The process of online evaluation (internal exams) in this paper

Network = The network at the end of the teacher during online teaching in this paper

Comparison = Your assessment about online teaching in comparison to direct classroom teaching

Semesester wise Feedback on line Teaching

Department Agricultural Engineering Course B. Tech in Agricultural Engineering Semester 7



Assam University, Silchar

Internal Quality Assurance Cell

The scores in each of the cells is the average taken over all the students of the concerned semester of the department who participated in the Feedback System in a 10 point scale.

Agricul	Itural Eng	ineering, Se	m : 7, Course	: B. Tech	ı in Agricultur	al Enginee	ring				
Paper Code	Ability	Coverage	Uniformity	Clarity	Interaction	Material	Online Evaluation	Network	Comparison	Average	Total Classes
701	1.67	1.67	0.00	0.00	3.33	5.00	5.00	1.67	0.00	2.04	20
702	4.33	3.90	2.67	3.33	3.33	5.00	5.00	2.67	4.33	3.84	20
703	4.00	2.23	2.33	2.33	2.33	2.67	2.67	1.67	4.00	2.69	19
704	4.00	3.90	4.00	3.33	4.00	4.33	4.00	3.33	4.00	3.88	16
705	0.00	1.67	1.67	0.00	0.00	3.33	0.00	0.00	0.00	0.74	20
706	0.00	1.67	1.67	0.00	0.00	3.33	0.00	0.00	0.00	0.74	20
707	2.67	3.33	1.67	1.67	1.67	3.33	2.67	0.67	2.67	2.26	15
708	2.67	2.23	2.67	2.33	2.33	2.67	2.67	2.33	2.67	2.51	15
709	4.00	3.33	3.33	4.00	3.33	3.33	3.33	3.33	3.33	3.48	17
710	4.33	3.33	4.00	4.00	4.00	4.00	4.33	3.33	4.00	3.93	16

© Report is generated from online feedback system, IQAC, Assam University, Silchar

Ability = The ability of teacher to reach out to students through online mode

Coverage -The extent of coverage of the course through online teaching in this paper

Uniformity = Extent of uniformity in teaching the various units of the paper in online mode

Clarity = Extent of clarity in teaching of the paper in online mode

Interaction = The extent of interaction with the teacher in the online mode of teaching for the paper

Material = The extent of study material that were made available relating to the content of the paper

Evaluation = The process of online evaluation (internal exams) in this paper

Network = The network at the end of the teacher during online teaching in this paper

Comparison = Your assessment about online teaching in comparison to direct classroom teaching